











THE DRIVING FORCE BEHIND:











Lifting & handling solutions since 2002

Reaching new heights

Winntec (Est. 2002) is a manufacturer, esteemed developer and international supplier of high quality, efficient and reliable automotive workshop "essentials", available in automotive and industrial markets in Europe, North America, Southern Africa and Pacific Asia. The ranges are "priced right" and backed up by outstanding customer service, sales & marketing support.

Our mission

Build the best products! Their quality, safety and ease of use are – and remain – at the heart of our operations.

Our vision

Lifting, handling and transportation, that's exactly where our focus needs to be the next years. We recognize the challenges that the mechanics (both in the shops and on the road) are experiencing. Heavy objects (verhicles & parts) will grow in number and we see it as a responsibility to bring affordable problem solvers that will save time and greatly reduce the risk of injuries.

Our history

We decided to rebuild the hydraulic floor jack from scratch. The result was an all new, service friendly design that showed a clever mix between superb American and European characteristics and functionality. Turbo Lift and Auto Shift are just two of the amazing technologies that Winntec introduced ever since.

Our achievements

Meanwhile, our products find their way to more than 60 countries worldwide! It are (premium) car dealerships, tire service specialists and transport companies that use our products day in, day out. Our patented Smart Cart was one of the three finalists during the innovation award competition at Frankfurt Automechanika.

Our approval

Winntec products are designed and manufactured in compliance with NEN-EN 1494:2001+A1:2008 €€

FOR FURTHER INFORMATION AND CONTACT, VISIT WINNTEC.NET

No rights can be derived from the contents of this folder. Images shown may differ from reality. Print and text errors reserved. * Excludes wear and tear.



Wheel Service

Y471147 HD Smart Cart

Finally there's a product that really does the job! This long life, light weight, high capacity cart allows the tire fitter to maneuver heavy wheel sets in the most ergonomic way with the help of its patented tilting system. The unique push-slide-secure automatic locking system eliminates the need for inefficient, wear sensitive, foot operated - or hand controlled jaws.

The light yellow colored foam filled tires are maintenance free and leave no traces on the work shop floor. The cart has been developed in partnership with some of Europe's leading tire service chains. It comes in powder coated steel (robotic welding) with high strength components and an exceptional 3 year warranty period. With just 20kg this lightweight cart handles most car and SUV wheelsets from 14" - 20" up to 200kg.

Main features

- Superior ergonomics
- Flat-free tires leave
 - no stripes
- · Handles tires and wheel assemblies

| Specifications | | | | | | |
|----------------|---------|--|--|--|--|--|
| Height = | 1385 mm | | | | | |
| Width = | 610 mm | | | | | |
| Depth = | 695 mm | | | | | |
| 424 | 200 kg | | | | | |
| KG | 23,3 kg | | | | | |









Y4711SPP Extender & Push Pull Kit

Extend the height of your Smart Cart with the retro-fit extender. The push Pull lever ensures a quick release on smooth, polished floor or when dealing with a light stack of tires.





Y472270 Wheel Assist ERGO+

Best in combination with 2-post and other high rise lifts. Allows operator to install wheels at chest height. Delivered with quick install ramp, foot step and sliding rollers that ensure a safe working distance from the vehicle.

Operating as a standalone piece of workshop equipment, that doesn't require charging or linking up to a power source, the Winntec® Wheel Assist has powerful gas springs that enable workshop technicians to quickly and easily remove and replace wheels while in a ergonomically correct position (chest height). This unique, patent pending product, quarantees an optimal balance between mechanical force and physical user input.



- The professional's choice
- · Attractively priced
- Maintenance free
- Fender protection

| Specifications | | | | |
|----------------|-----------|--|--|--|
| Height | 1800 mm | | | |
| Width | 685 mm | | | |
| 412/4 | Max 60 kg | | | |
| KG | 42 kg | | | |







Y471105 Wheel Dolly

This industrial quality wheel dolly increases productivity in the shop by offering a fast & efficient way to remove tire/wheel assemblies. Its ergonomic design helps to reduce back strain injuries.

The extended rollers (ideal with wide base tires) can be installed in 3 positions depending on the wheel size. The roller bearings are of Japanese origin. The rubber wheels have an all new and unique steel core providing optimal life time performance.

Main features

- Quick detach handle
- Extended rollers 290mm

Specifications Frame width 700 mm Handle length 1000 mm

112/4

15 kg

220 kg






Y471123 Smart Disc



Keep those wheel sets mobile in your showroom and workshop! Stack, roll and grab them with (or without) your Smart Cart.







68 cm 160 kg

works perfectly together with smart cart

guaranteed

Y471106 SAFERGO Truck Wheel Dolly

This lightweight, portable dolly has a compact hydraulic unit that ensures precise positioning. It also allows the operator to work on a very short distance from the vehicle which is crucial during road assistance service work.

Its shock absorbing casters ensure a smooth ride from and to the hub on a rough surface. Winntec delivers you once again affordable ergonomics without affecting operation speed.





WATCH DEMO

| Frame width |
|-------------|
| |

900 mm Frame depth 450 mm Frame height 310 mm 160 kg

Specifications

Main features

- · Carry handle & belt
- · Maximum mobility
- · Fast positioning









29 kg



Lifting Equipment

M411355 Winntec Motion Jack

A new range of fast movers with appealing designs and technical features that convince at a no brainer price point without us squeezing your margin as reseller. It is that simple!

Designed for the pro - available to all!

Main features

- Ultra light jack
- Turbo Lifter System
- 2 speed lowering
- Color box








Y411350 Alloy Jack

Winntec's popular alloy floor jack has been dominating the European market for the last 10 years. The ball bearing-mounted rear wheels and wide track front wheels provide easy maneuverability and stability under load. A newly designed saddle pad (as subscribed by several European car makers) protects the vehicles bodywork and components.

Thick frame side plates and a reinforced lift arm result in added strength. A bypass and overload valve prevent from over-extension of hydraulic ram and jack use beyond rated capacity. The 2-pc. handle with quick lock offers easy storage. Heavy duty nylon wheels keep the jack's general weight below 10kg.

| Specifications | | | | |
|----------------|--------|--|--|--|
| A = | 80 mm | | | |
| B = | 375 mm | | | |
| C = | 236 mm | | | |
| D = | 501 mm | | | |
| E = | 140 mm | | | |
| 45/4 | 1,35 T | | | |
| KG | 10 kg | | | |







- Just 10 kg
- Nylon wheels
- PU pad





Y420222 Low Profile Jack

Low profile jack with integrated jack stand function and hold to run control. 75mm entrance height, Turbo Lifter, handle bumper.

Main features

- ULTIMATE SAFETY
- Auto lock
- Low profile
- Controlled descent
- Foot pedal
- Turbo Lifter System
- Hard chromed ram and pistons







75 mm **A** =

B = 500 mm

C = 350 mm

D = 705 mm

E = 135 mm

112/1 2 T

42 kg











Low profile jack with a minimum height of 75mm. Long chassis 940mm, fast reach foot pedal, Turbo Lifter, rubber pad, nylon wheels, hold to run control, handle bumper.

Main features

- Low profile
- Long chassis
- Controlled descent
- Foot pedal
- Turbo Lifter System
- Hard chromed ram and pistons



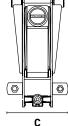




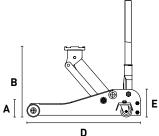
NEW!

Jack dimensions

- **A** = Min. Height (mm)
- **B** = Max. Height (mm)
- **C** = Width (mm)
- **D** = Length (mm)
- **E** = Height (mm)



Ensures positioning



Specifications

A = 75 mm **B** = 530 mm

C = 373 mm

940 mm

135 mm

2 T

45 kg



Lifting equipment

Y420250

Ultra low profile design combined with TURBO LIFTER technology. The PU wheels minimize noise and potential (showroom) floor damage. The jack starts at 75mm and reaches an impressive 510mm at maximum height.

A rubber grip and saddle are standard features. This low profile jack comes with heat-treated chromed pump pistons and chromed main ram.

Main features

- 2 SPEED LOWERING
- Turbo Lifter System
- Ultra low 75 mm
- PU wheels
- PU pad



Y420333







Our newest jack offers the best possible specifications, which unites the ultra low profile design and high reach, our unique **2 SPEED LOWERING** technology, TURBO LIFTER pump system, 3T capacity and noise reducing PU wheels. The highest quality of components will ensure maximum performance and life time.

Main features

- 2 SPEED LOWERING
- Low profile
- Turbo Lifter System
- PU wheels
- PU pad
- Foot pedal







WATCH DEMO





Best Just got better!

Specifications

A = 75 mm

B = 510 mm

C = 343 mm

D = 686 mm

140 mm

~dt __ _ _

 $\mathbf{E} =$

32,5 kg



Specifications

A = 76 mm

B = 503 mm

C = 346 mm

D = 672 mm

E = 156 mm

3 T

37 kg







Y420303

This jack is equipped with Winntec's unique TURBO LIFTER system, rubber pad and handle bumper. The professional universal joint release valve makes it possible to lower the jack with load very precisely and free of any risks.

The heat-treated chromed pump pistons (protected with jacket to prevent from dirt intrusion) are placed at a 45° angle so a complete pumping stroke will always be utilized. Also the main ram has a chrome plating which ensures maximum durability.

Main features

- Turbo Lifter System
- Steel wheels
- PU pad
- Extremely stable









Specifications

| A = | 130 mm |
|------------|--------|
| B = | 490 mm |
| C = | 380 mm |
| D = | 730 mm |

E = 160 mm

12 3 T

41 kg

Specifications

120 mm

450 mm

344 mm

618 mm

160 mm

3 T (US) 31 kg

A =

B =

C =

D =

E =

112/4

Y420330

Ideally configured for car dealers and universal workshops. The jack comes with noise reducing PU wheels, a rubber pad/grip and our TURBO LIFTER pump system. With a minimum height of 120mm and its compact size, this 3T jack is the right choice for car dealerships that look for attractive pricing, functionality and safety.

The release valve allows you to lower heavy loads in a controlled way. The main ram and both pistons are chrome plated. Winntec selected the best industrial grade seals and gaskets for its next best seller.

Main features

- 2 SPEED LOWERING
- Turbo Lifter System
- PU wheels
- PU pad



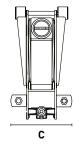


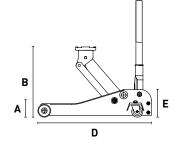




Excellent pricequality ratio

- **A** = Min. Height (mm)
- **B** = Max. Height (mm)
- **C** = Width (mm)
- **D** = Length (mm)
- **E** = Height (mm)











Lifting equipment

Main features

- Foot pedal
- Ergonomic handle

Long Chassis Jacks

This range is designed especially for extreme heavy-duty lifting. It is perfect for servicing truck fleets, busses, farm- and heavy construction equipment and other vehicles that require a low starting point and a relatively high reach.

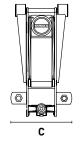
All models feature a foot-operated pump for quicker lifting efficiency, automatic overload safety valve and swivel casters for easy maneuvering around tight spaces. The ergonomic handle features an integrated load control knob which is in connection with a universal joint release valve.

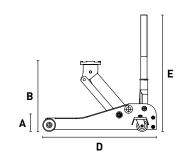


Jack dimensions

A = Min. Height (mm) B = Max. Height (mm) C = Width (mm) D = Length (mm) E = Height (mm)

| Model | Α | В | С | D | E | 415/4 | KG |
|---------|-----|-----|-----|--------|------|-------|-----|
| Y420200 | 138 | 800 | 396 | 1310,5 | 1285 | 2 T | 58 |
| Y420301 | 130 | 600 | 325 | 1400 | 1330 | 3 T | 65 |
| Y420500 | 150 | 680 | 366 | 1505 | 1345 | 5 T | 90 |
| Y421000 | 160 | 680 | 485 | 1635 | 1355 | 10 T | 145 |





Y432024 Air Service Jack - Single Stage 24T

This single stage air service jack delivers a massive 24 Ton of power and comes with a unique 3 year warranty on its interior hydraulic and pneumatic components. It is designed to meet and exceed expectations of a quality jack at a very competitive market value.

The controller allows for the jack to ascend and descend with air. No more relatively unsafe, manual descending of heavy trucks! This Y432024 comes with 3 extensions (20mm-50mm-100mm) and is equipped with a 85mm extension screw. The heavy duty wheels have been designed for daily use.



Main features

- Pneumatic descend
- Dead-man control
- Extension screw
- Hard chromed piston.







Dual stage air service jack with a low entrance height of just 150mm and hard chromed piston. With 32/16 Ton capacity and its compact dimensions, this jack is ideal for both workshop and road assistance duty.

The controller allows the jack to ascend and descend with air. This premium Y432032 is backed with 3 years warranty. Air controlled descent ensures maximum safety while dealing with heavy loads.

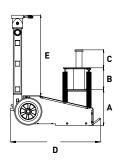
This Y432032 comes with 2 extensions (45mm-100mm). As an option we offer a 260mm extension which is a great help when lifting trailers.

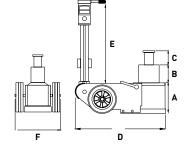
Main features

- Chromed pistons
- 150mm entry height
- · Compact body

Low clearance -Maximum mobility







| Model | Α | В | С | D | E | F | 412/4 | KG |
|---------|-----|-----|----|-----|------|-----|---------|----|
| Y432024 | 215 | 141 | 85 | 525 | 1240 | 265 | 24 T | 40 |
| Y432032 | 150 | 73 | 66 | 480 | 1300 | 290 | 32/16 T | 38 |







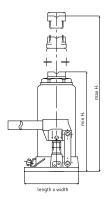
Lifting equipment

Bottle Jacks

Versatile for use in a large variety of applications: pushing, bending, pressing or straightening. The full range comes with cast iron bases, polished main rams and a solid, chromed pump linkage. These jacks are tested to the latest European standards, have overload protection and can be used in both horizontal and vertical positions. All models (except Y413000 & Y411000) have a twist top for precise height adjustments. The **telescopic** Y411000 comes with two extensions (45mm+6mm). Winntec® guarantees a 3 years warranty due to internally machined oil passages, smooth bearing surfaces and close tolerances.







| Model | Base plate (mm) | Min H. (mm) | Lifting H. (mm) | Adjust H. (mm) | Max H. (mm) | 45/4 | KG |
|---------|-----------------|-------------|-----------------|----------------|-------------|------|------|
| Y410200 | 96x93 | 158 | 90 | 60 | 308 | 2 T | 2,3 |
| Y410400 | 112x104 | 180 | 110 | 60 | 350 | 4 T | 3,3 |
| Y410600 | 116x116 | 197 | 125 | 60 | 382 | 6 T | 4,4 |
| Y410800 | 120x120 | 205 | 125 | 60 | 390 | 8 T | 5,4 |
| Y411000 | 180x118 | 120 | 100 | - | 260 | 10 T | 6,4 |
| Y411200 | 140x135 | 214 | 125 | 60 | 399 | 12 T | 7,2 |
| Y411500 | 140x140 | 225 | 140 | 60 | 425 | 16 T | 8,3 |
| Y412000 | 155x140 | 244 | 145 | 60 | 449 | 20 T | 10,5 |
| Y412001 | 155x140 | 190 | 90 | 60 | 340 | 20 T | 9 |
| Y413000 | 175x160 | 285 | 180 | - | 465 | 30 T | 14,6 |

Air Bottle Jacks

Premium quality 20T air & air/manual bottle jacks. These models feature a aluminum air motor, specially heat treated cylinder walls and chrome pistons ensuring premium performance, durability, life and safety. Filters prevent contaminates from entering the air/hydraulic system. **Y432003** can be stored vertically. **Y432021** offers no manually operated pump.



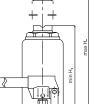


Main features

- Welded base
- Extension screw
- High speed air motor
- Chromed ram







| Model | Base plate (mm) | Min H. (mm) | Lifting H. (mm) | Adjust H. (mm) | Max H. (mm) | 41214 | KG |
|---------|-----------------|-------------|-----------------|----------------|-------------|-------|------|
| Y432021 | 180x115 | 148 | 66.6 | 45 | 260 | 20 T | 9 |
| Y432020 | 220x175 | 245 | 150 | 80 | 475 | 20 T | 16.5 |
| Y432003 | 300x150 | 253 | 150 | 80 | 483 | 20 T | 25.7 |



Lifting equipment

Pneumatic Balloon Jacks

These pneumatic jacks have an internal telescopic stabilizer (ASTM-513 steel) providing lateral and vertical stability. A safety valve prevents from over inflation.

Light weight Winntec® balloon jacks are the preferred choice of tire shops and body shops because they can be easily placed on lifts. Moreover, these jacks lift extremely fast ensuring quick wheel changes.

Y422002

Main features

- Just 10 kg
- Ideal on 4 post lift
- PU pad
- Low profile
- 2 Stage



Specifications

A = 100 mm

B = 295 mm

D $= 450 \, \text{mm}$

2 T

14 kg

Y422012

Main features

- PU pad
- Low profile
- Store upright
- 2 Stage



Specifications

A = 115 mm

B = 295 mm

D = 1100 mm

E = 280 mm

2 T

WE 2

15 kg

Y422013

Main features

- PU pad
- Store upright
- 3 Stage



Specifications

A = 145 mm

B = 420 mm

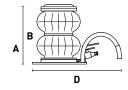
D = 1150 mm

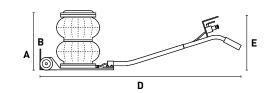
E = 280 mm

⊘ 3 T

27 kg

KG Z/KÜ





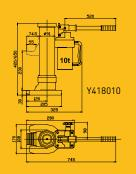


Toe Jacks

Toe jacks allow you to lift heavy machinery and equipment with a minimum of ground clearance. Since there are lifting points on both the toe and the top of the jack, they are the perfect complement to our range of HD bottle jacks.

All models are equipped with chromed rams/pistons and overload valves.

580 77, 76 51 51 320 740



Main features

- Housing revolves 360°
- Operate vertically, horizontally and upside down

| Model | Height (mm) | Width (mm) | Depth (mm) | 45,4 | к |
|---------|-------------|------------|-------------------|------|----|
| Y418005 | 368/573 | 320 | 140 | 5 T | 26 |
| Y418010 | 420/650 | 325 | 170 | 10 T | 36 |
| | | | | | |



massive power from top to toe!

Y454000 Fork Lift Tractor Jack

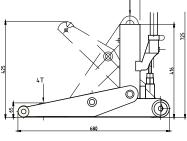
Winntec® forklift jack with dual lifting points (4/5T), double speed function without load, chromed ram and chromed pump piston. Lower, extended arm is only 65mm for easy access under forklift trucks. The upright piston at 416mm is ideal for lifting tractors and farm machinery. Hydraulic lift 355mm on forklift arm and 350mm on upright piston. Special designed hydraulic pump with Japanese seal kits and overload valve. Removable handle and compact size.





- Two-position lift pad
- High-strength frame work
- 2-speed

| Model | Max H. (mm) | Min H. (mm) | Length (mm) | Height (mm) | 4100/11 | KG |
|---------|-------------|-------------|-------------|-------------|---------|----|
| Y454000 | 425 | 65 | 680 | 725 | 4-5 T | 45 |
| | | | | | | |





Lifting equipment

Y475053 Scissor lift 3.2T

CONTAINER SHIPMENT ONLY

Mid rise scissor lift with automatic runway levelling system with master/slave hydraulic circuit. Self lubricating bushings and anti-rotating system. Mobility kit included!

- Low 120mm
- High 1000mm.
- Capacity 3200 kg

 Specifications

 Width =
 1910 mm

 Length =
 2040 mm


 Min. H. =
 120 mm

 Max H. =
 1000 mm

 3.2 T











Y475051 IN-SYNCH2 2.5T

Our IN-SYNCH2 sets itself apart from other low-rise lifts because it offers open undercarriage access. It is portable and easy to maneuver. The remote control, connected with a industrial hydraulic pump, ensures smooth lifting and lowering.





Y440102 Foldable Crane

Constructed from heavy gauge and welded square tubular steel. The 2-speed hydraulic pump with chromed ram rotates up to 135 degrees ensuring the optimal working position. Fine adjustment lowering handle with dead man's control prevents from rapid uncontrolled lowering of load. Nylon wheels avoid floor damage. The arm has 3 pre-set positions (1000/750/500 kg) for lifting. Easy to maneuver in open or closed position due to unique supporting wheels at the front of the base plate. Crane is packed in wooden box.

| Capacity (kg) | P1 | 1000 |
|-------------------------|-------|------|
| | P2 | 750 |
| | Р3 | 500 |
| Specs (mm) | Α | 1405 |
| | В | 90 |
| | С | 1499 |
| | D | 1009 |
| | E | 125 |
| | H1min | 334 |
| | H2min | 214 |
| × × × | H3min | 94 |
| H1max H2max H3max | H1max | 2120 |
| | H2max | 2210 |

H3max

2300

Y440105

Main features

- Hook with bearing
- Swivel pump



Y440105 Leveler

Engine leveler with a maximum capacity of 550 kg constructed from durable drop-forged steel for long-lasting dependability and performance. It features heat-treat chains that are fully adjustable with a threaded rod. Comes with two 100cm load chains.

Y440300 Engine Support

Constructed of heavy-duty powder coated steel for durability, the 300 kg capacity engine support bar enables you to work on heavy automotive repairs, such as removing your transmission or transaxle.



| Specifications | | |
|----------------|---------|--|
| Height = | - | |
| Width = | 243 mm | |
| Length = | 1500 mm | |
| 412/4 | 300 kg | |
| KG | 12,5 kg | |

Y450101 Engine Stand

A time saver for passenger car and light truck engine rebuilding or repair. Four adjustable attachment arms make engine mounting fast and easy. Engine can be rotated a full 360° with a turn of the handle, a locking pin secures the work in any of the 8 positions.

The leg design prevents the stand from tipping over while holding the engine block. The front swivel caster allows proper positioning.

Shop

nave

Specifications Height = 900 mm Width = 780 mm Length = 820 mm 400 kg 24 kg

Main features

- "L" shape base for stability
- Fully adjustable 360° support

Y451550 High Lift Transmission Jack

Their wide base provides superior stability under load. A highly efficient pump system ensures a fast and precise approach. For use in pits and underneath elevated vehicles. Suitable for installing and dismantling gearboxes, motors & couplings.

Main features

- Dead-man control
- Wide base with swivel wheels
- Fast approaching speed
- Block foam to protect vehicle parts
- Turnable saddle



| Model | Min H. (mm) | Lifting H. (mm) | Max H. (mm) | Height (mm) | Width (mm) | 41.5.14 | к | |
|---------|-------------|-----------------|-------------|-------------|------------|---------|----|--|
| Y451550 | 1150 | 865 | 2015 | 770 | 675 | 550 kg | 56 | |
| | | | | | | | | |

Y451550-ADAP

Transmission Adaptor

Fully adjustable gearbox support with forward, backward and side-to-side tilt.



| Specifications | | |
|----------------|--------|--|
| Height = | 29 mm | |
| Width = | 30 mm | |
| Length = | 30 mm | |
| 418,14 | 550 kg | |
| KG | 13 kg | |
| | | |



Never compromise

Jack Stands

All stands are packed in pairs and intended to be used as such.

Y450301 **Main features**

- Ratchet type
- Base with foot pads
- Positive lock/handle carrying



Y452300

Main features

- Pin type
- Large PU support pad



Y451600

Main features

- Ratchet type
- Base with foot pads
- Positive lock/handle carrying



Y451205 Low Profile Jack Stand Set

Low profile jack stand with handle and wheels for easy positioning under the vehicle. The pin type support column adjusts to five different height positions. A 22cm square base secures and stabilizes load.

NEW!

Main features

- Pin type
- Nylon wheels
- Handle low profile



Y452600 Main features

- Pin type
- Large PU support pad



Y451206 High Reach Jack Stand

Heavy duty, high reach welded jack stand with detachable handle, multiangle handle socket and wheels for easy positioning under the vehicle.

The pin type support column adjusts to various height positions up to 971mm making it suitable for both tire service and general trailer service jobs where chassis support is needed.



- Nylon wheels
- Pin type

| Model | Min H. (mm) | Max H. (mm) | W | L | Ø (mm) | 48/4 | KG |
|---------|-------------|-------------|-----|-----|--------|------|------|
| Y450301 | 305 | 450 | 185 | 209 | - | 3 T | 7 |
| Y452300 | 322 | 465 | - | - | 254 | 3 T | 5,2 |
| Y451600 | 395 | 625 | 263 | 293 | - | 6 T | 13,8 |
| Y452600 | 404 | 604 | - | - | 341 | 6 T | 11,2 |
| Y451205 | 302 | 450 | 280 | 220 | - | 12 T | 20 |
| Y451206 | 601 | 971 | 423 | 370 | 341 | 12 T | 29,2 |



Y491110 Mechanic Gloves

The Winntec® Mechanic Glove is a sturdy glove with protectors for professional work in the workshop, assembly, handling of machines and materials. Sizes: M - L - XL

Main features

- Impact protection
- Slip free silicone grip
- Double stitched
- Industrial hook and loop
- Machine washable



Abrasion resistant

• Touch screen proof

• Terrycloth thumb



Y491310 Precision Gloves

Winntec® Precision Glove is perfect for a variety of automotive service jobs that demand a 'fine touch'.

We've selected the most sensitive Polyurethane synthetic leather for the palm with a touchscreen functional PU material on the index finger. The back is made with comfortable nylon/spandex rib and polyester air mesh. The cuff closes with velcro and is partially reflective. **Sizes: L - XL**









M499330 Workshop Stool

This workshop stool comes with a large diameter comfort seat and 5 HD wheels. The ideal, gas spring operated, helper for minor repairs, cleaning, adjustment and maintenance work.



Specifications Ø Seat = 315 mm Min. H. = 380 mm Max. H. = 510 mm 135 kg

5,5 kg



M499440 Foldable Creeper/Seat

Extra long, foldable workshop creeper/seat with 7 HD wheels for easy maneuverability. Thick padded cushions, for both the seat and headrest, create a comfortable base for easy access and movement during your maintenance tasks.

| Specifications | | |
|----------------|---------|--|
| Lenght = | 1200 mm | |
| Width = | 410 mm | |
| Height = | 140 mm | |
| 412 III | 115 kg | |
| KG | 12 kg | |



Y490022 Waterproof Backpack XL

This robust waterproof backpack is ideal for all conditions. Whether you live in a rainy environment or are snowed under all year round, this waterproof backpack protects your personal belongings, whatever the weather.

The Winntec® Y490022 is made of 100% waterproof materials and all seams are welded so that no water can leak through. The roll-top closure provides extra protection against the elements while you still have quick access to your belongings.

The spacious main compartment offers ample storage space, while being splash-proof, externally zipper pocket contains your essential supplies such as wallet, telephone and keys.

- 100% PVC
- Waterproof
- Floats
- Extra spacious













Industrial Presses

Our range of presses with welded frame are suitable for standard pressing, bending, bonding and straightening jobs. Essential for the removal/installation of universal joints, bearings, pulleys, and wrist pins. 2 V-blocks for easy and secure positioning are included.









Main features

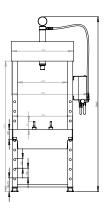
- Bench model
- Single speed hand pump
- Gauge and hydraulics components built into the frame

Main features

- Single speed hand pump
- Pneumatic foot operation
- Movable cylinder (left-right)
- Winch operated work bed
- Gauge and hydraulics components built into the frame
- Incl. removable punch set tray
- Optional: protection cover

- Pneumatic and manual foot operation
- Movable cylinder (left-right)
- Floating work bed
- Gauge and hydraulics components built into the frame
- Incl. removable punch set tray
- Optional: protection cover

| Model | Height (mm) | Depth (mm) | Width (mm) | W. A. | KG |
|---------|-------------|------------|------------|-------|-----|
| Y461515 | 800 | 350 | 550 | 15 T | 48 |
| Y461550 | 1900 | 490 | 890 | 50 T | 191 |
| Y461650 | 1920 | 490 | 890 | 50 T | 225 |











Main features

- 2-speed hand pump
- Pneumatic foot operation
- Movable cylinder (left-right)
- Optional: punch set and protection cover

Main features

- 2-speed hand pump
- Optional: punch set and protection cover

- 2-speed hand pump
- Movable cylinder (left-right)
- Pneumatic foot operation
- Optional: punch set and protection cover



Y461533-PC / Y461555-PC Protection cover



Y461533-PS Punch set

| Model | Height (mm) | Depth (mm) | Width (mm) | 412/4 | KG |
|---------|-------------|------------|------------|-------|-----|
| Y461520 | 1830 | 540 | 850 | 20 T | 101 |
| Y461533 | 1850 | 540 | 840 | 30 T | 137 |
| Y461555 | 1850 | 650 | 1080 | 50 T | 244 |



Y444000/Y444100 Collision Repair Sets

Both 4T [Y444000] and 10T [Y441000] include solid blow cases, chromed rams/pistons and safety valves to prevent from overloading. Their heavy gauge snap-together pipework and cast attachments are compatible with most leading brands of body repair equipment.

Supplied with the following parts:

Single Speed Hand Pump • Cylinder (100 mm stroke Y444000 - 150 mm stroke Y444100) • Hose • Ram Flat Base • Spreader • 100 mm Extension Tube • 150 mm Extension Tube • 300 mm Extension Tube

- 400 mm Extension Tube Tube Coupling Ram Toe Wedge Head
- Serrated Saddle Flex Head Plunger Toe 90 Degrees Wedge Head Storage Case.







Main features

- Quick lock for fast assembly and disassembly
- Spring guards at hose end
- Thick walled extension tubes

| Model | Cylinder (mm) | 412/1 | KG |
|---------|---------------|-------|----|
| Y444000 | 100 | 4 T | 17 |
| Y444100 | 150 | 10 T | 31 |



Main features

saves

time

- All-in-one solution
- Foot operated
- Metal case

This kit eliminates one of the most dangerous jobs within the tire service industry: WHEEL REMOVAL! Alloy and light steel wheels are often frozen (glued) to the vehicle.

Y471180 Wheel Removal kit

This ready-to-use kit includes a case, cylinder, pump, hose and a variation of adaptors to be installed depending on the space between the wheel and the chassis of the vehicle. With 10 Ton of hydraulic power and manual control of the foot pump, it becomes a safe and quick job to press the oxidized wheel from the vehicle.

| - | |
|----------|---------|
| Height = | 150 mm* |
| Width = | 480 mm* |
| Depth = | 235 mm* |
| 45/4 | 10 T |
| KG | 15 kg |

* Case Dimensions



Y471150 Air Hydraulic Pump 1600 cc

For use with a variety of rams, presses and hydraulic tools operating up to 700bar/10.000 psi. Air exhaust muffler for quiet operation. Aluminum housing.

Two stage release mechanism; pump, hold or release with pedal control. Air inlet 1/4, outlet 3/8. Working pressure 6-10 bar. Weight: 7,9 kg.



Y4781155 Single Acting 2-Speed 900 cc 70 Mpa

Light weight, high flow industrial pump with baked enamel finish to increase corrosion resistance. The compact design ensures efficient storage and transportation. Less handle effort to minimize operator's fatigue. Internal pressure relief valve prevents from overload situation. Industrial 3/8-18NPT outlet. Weight: 6,8 kg.







Y4781106 Single Acting Cylinder 89-115mm 10T **Y4781107** Single Acting Cylinder 42-52mm 10T

High strength alloy steel for maximum safety and durability. Collar thread on high model enables easy fixture. Unique heavy duty spring provides fast piston return. Industrial 3/8-18NPT connections. Weight: 1,5 kg.



Y471120 Hydraulic Combi Bead Breaker

Designed to work on all single, two and three pieces 2-5-10 hole budd, 7.50x16s and all tubeless tire/rims.

Includes 3 claws. Working range up to 120mm. Self retracting. Durable anti-corrosive finish.

Y471130 Earthmover Bead Breaker

Designed for use on 5 piece 25" to 51" with pry bar/bead loosening pockets. Working range 110mm. Capacity: 10T.







Y478205 Hose Assembly 2,50 mt

Compatible with Y471150 and Winntec Bead Breaker models Y471120 and Y471130.

Y472269 Wheel Centering Bolts

These wheel centering bolts simplify the heavy wheel / wheel spacer install process by holding the rim centered on the hub as you hand the screw in the lug nuts. Just screw the wheel pin in to the top bolt hole and slide the rim over the pin on to the hub. You'll get perfect rim to hub alignment every time, making the job faster, easier and safer.

Particularly useful when replacing the brake discs - the centering bolt ensures that the holes in the new disc are perfectly aligned with the holes in the wheel hub. The four most common thread and pitch sizes are included in this set [M12x1.25, M12x1.50, M14x1.25, M14x1.50].





Accessoires

Extensions

Y411350-48

Rubber extension 95mm for Y411350.



Y420210-ADAP

Extension 100mm for Y420210/Y420215.



GT260MM

Extension 260mm for Y432032.

Rubber Saddle Pads

Y420210-30

Rubber saddle for Y420210/Y420215.



Rubber saddle for Y420303.

Y420250-34

Rubber saddle for Y420250.



Rubber saddle for Y420330.

Y411350-42

Rubber saddle for Y411350.

Y412500-46

Rubber saddle for Y412500.













Wheels

Y420303-PUWS1

PU wheel set for Y420303.













Y341300 - 12V-1300A Booster

Heavy Duty 12V Ultracapacitor jump starter with back-up lithium battery.

- Starting current: 1300 CA / 2600 PA
- Can start 5.0L diesel engines
- Features a rotomolded and unbreakable case, heavy-duty curved clamps and double-insulated 1.30m-25mm² cable
- Three ways of precharging the internal capacitors:
 - 1. From vehicle's flat battery (60-120 sec)
 - 2. On-board a vehicle via the 12V cigarette-lighter cable (4-6 min)
 - 3. With the internal lithium battery (4-6 min)
- Digital display shows vehicle's battery voltage and charging level of internal capacitors
- Comes with a 12V cigarette-lighter cable and a Micro-USB cable to charge the lithium battery









