# JG Speedfit Blue

A New Improved Range of Push-fit Fittings for Cold Water Services



A new improved range of Push-fit Fittings for Cold Water Services, with Stainless Steel Teeth to grip the pipe



## JG Speedfit Blue

## Push-fit Fittings for Cold Water Services

This new range of fittings for MDPE has an improved Collet with stainless steel teeth to provide extra grip on the pipe and has WRAS Approval.





MAXIMUM WORKING PRESSURE 16 BAR @ 20°C

DO NOT USE FOR HOT WATER, GAS, FUEL OIL OR COMPRESSED AIR

**Benefits:** 

No tools required

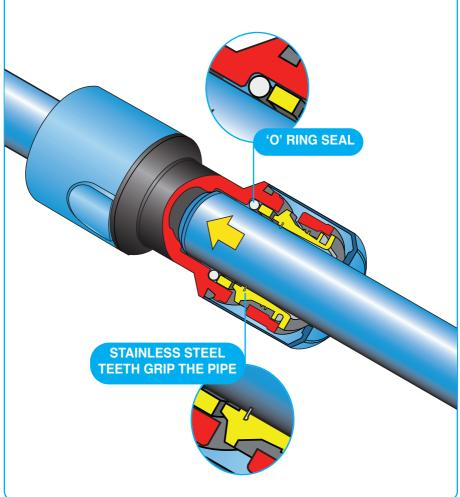
- Simple Push-fit action
- · Fast installation time
- · Durable high resistance to impact
- · High resistance to pull out
- Reliable trouble free connection


### **Designed for:**

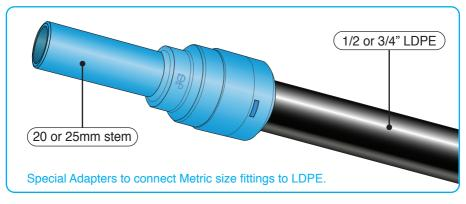
- Blue MDPE to BS6572 for Underground Services
- Black MDPE to BS6730 for Above-Ground Services
- Pipe to ISO 161/1, BS ISO 11922 and DIN 16893

## ноw <del>JG</del> Speedfit works

A Collet with stainless steel teeth grips the pipe and an 'O' ring provides a permanent leakproof seal.







#### Product Range

#### **EQUAL STRAIGHT CONNECTOR**



PARI NO.	MM
UG401B	20
UG402B	25
UG403B	32

## **EQUAL TEE**



PART No.	Size MM	
UG201B	20	
UG202B	25	
UG203B	32	

Cold water only

#### REDUCING STRAIGHT CONNECTOR



PART No.	Size MM
UG501B	25 x 20
UG502B	32 x 25

Cold water only

#### **REDUCING TEE**



PART No.	Size Ends	SIZE BRANCH
UG232AB	32	25

#### **PE-COPPER COUPLER**



Used to connect PE Pipe to copper or Speedfit Plumbing Pipe. Must not be buried directly into ground, soil, concrete or other substrates.

PART No.	SIZE MM	
UG601B	20 x 15	
UG603B	25 x 15	
UG602B	25 x 22	
UG604B	32 x 28	

#### **STOP END**



PART No.	SIZE
UG4620B	20
UG4625B	25

Cold water only Gives a permanent or temporary shut off.

#### **MALE ADAPTOR**



PART No.	SIZE	
UG101B	20 x 1/2" BSP	
UG102B	25 x 3/4" BSP	
UG103B	32 x 1" BSPT	
UG104B	32 x 1.1/2" BSPT	

Cold water only

#### **PLUGS**



PART No.	Size MM
UG801E	20
UG802E	25
UG803B	32

#### **FEMALE ADAPTOR**



PART No.	SIZE MM X BSP	
UG4501B	20 x 1/2	
UG4502B	25 x 3/4"	

Cold water only

#### PIPE INSERT



PART No.	Size MM
UTS147 - DB	20
UTS197 - DB	25
UTS251 - DB	32

#### **EQUAL ELBOW**



MM
20
25
32

Cold water only

#### **IMPERIAL CONVERTER**



PART No.	Sтем	INCH PIPE Size
UGICO1	20	1/2"
UGICO2	25	3/4"

To convert metric size fitting for use with imperial size LDPE to BS1972 Class C or Class D. Stem cannot be disconnected from mating connector with collet cover fitted.

Only to be used with Speedfit Products for cold water services with black body and prefix 'UG'. DO NOT use with earlier products with blue body prefix 'JG'.

#### WALL PLATE ELBOW



PART No.	Size MM X BSP
UGPWB2014	20 x 1/2"
UGPWB2514	25 x 1/2"
UGPWB2516	25 x 3/4"
•	

#### Cold water only

#### STOP TAP - MDPE x MDPE



PART No.	Size
UGSTV2020	20
UGSTV2525	25
UGSTV3232	32

#### **STEM ELBOW**



Stem cannot be disconnected from mating connector with collet cover fitted

#### Cold water only

### STOP TAP - MDPE x COPPER or PEX



PART No.	Size MM
UGSTV2515	25 x 15
UGSTV2522	25 x 22

Stop Taps for 15 or 22mm copper or PEX Pipe must not be buried directly into ground, soil, concrete or other substrates

Less than 2 turns from full on to fully off.



### Other Products from Speedfit



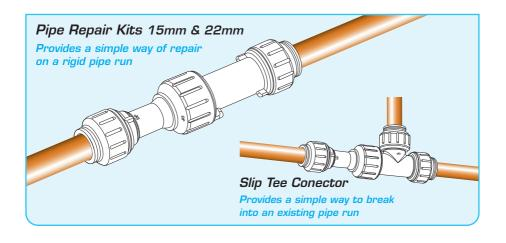


Flexi Hose with Hand Tighten Nut





White Service Valves



#### John Guest Speedfit Limited.



without notice the specification and design of all products illustrated in this catalogue. John Guest Speedfit reserve the right to change the colour and shape of products. Photographs are for illustration purposes only.

The company has a policy of continuous research and development and reserves the right to amend