Beta R 5 5 5

Bet

2021



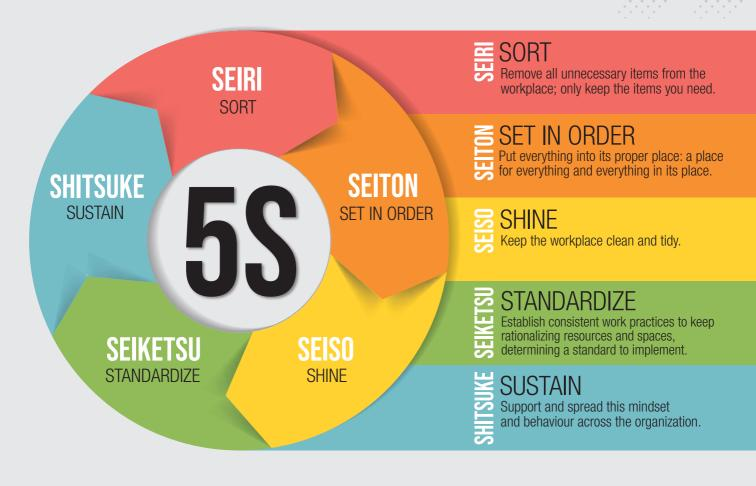
DE ULAR

www.beta-tools.com



**5**S

is a workplace organization method of Japanese origin. The name is derived from the western transcription of 5 Japanese words: **seiri, seiton, seiso, seiketsu and shitsuke.** 





Following the 5 steps identified by the words allows a systematic, repeatable method to be implemented with a view to optimized working standards and enhanced operating performance.



### **BENEFITS**

#### **Reduced time loss and improved cost-effectiveness**

A proper organization and transport system for your tools will allow you to have everything you need, where you need it, and within reach.

#### **Enhanced quality and productivity**

Standard equipment does not always cater to our needs. Creating your equipment on an item-by-item basis will allow you to fully adapt it to your requirements, which will result in improved reliability and performance.

#### **Fewer work accidents**

Most accidents occur while using tools.

Arranging all necessary items so that they can be easily selected for use and removing all unnecessary items will allow you to minimize misuse and reduce hazards.

#### **Greater efficiency**

Reducing the number of defects and errors will allow you to avoid delays, optimize processes and improve the company's results and efficiency.



# Beta GESS WORKSHOP EQUIPMENT C55

The modular workshop combination that allows you to create a modern work environment customized to fit your space and storage needs. Choose from a wide range of solutions sharing high quality standards, designed to make the most of your time by optimizing work.



# **SPACE ORGANIZATION**

A rationally organized workbench system as synonymous with optimized work



workplace a neat, aesthetically

captivating environment

# **QUALITY**

Beta's best "Made in Italy" quality to furnish your workshop








### **C55 3** 055000000

#### **Comprehensive workshop** equipment combination

#### **Comprehensive combination comprising:**

- Single-door tool cabinet (C55A1)
- Two-door tool cabinet (C55A2)
- Workbench (C55B0/2)
- Workbench with sockets (C55PRO BO/2)
- Mobile roller cab with 7 drawers (C55C7)
- Fixed module with 2 storage drawers (C55M2)
  Fixed module with 7 drawers (C55M7)
- Fixed service module (C55MS)
- Tool panel with suspended cabinets (C55/2PM)
- Tool panel with shutter (C55PS-0)







Cabinets fitted with 3 interior. vertically adjustable shelves



Compressed air outlet with built-in roller Ø 8 mm. Hose length: 10 m



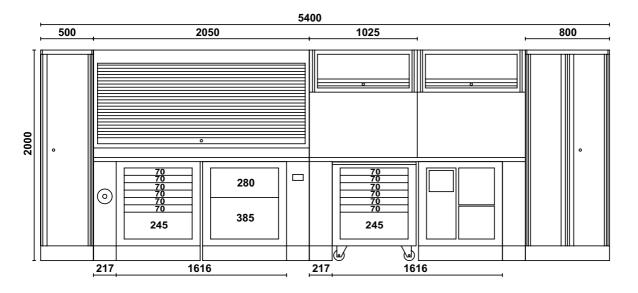
Aluminium drawer front complete with quick release system throughout length of drawer

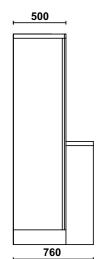


Aluminium shutter with lock for protecting tools



#### **WORKSHOP EQUIPMENT COMBINATION**









Suspended cabinets fitted with gas springs making it easier to open/close doors



Framework



Schuko socket 16+10A and EU Plug 10A



Drawers can accommodate thermoformed tool trays available in price list



Mobile roller cab with 2 fixed and 2 steering wheels, making it easy to pull it out



Adjustable supporting feet suitable for uneven surfaces



#### **WORKSHOP EQUIPMENT COMBINATION**

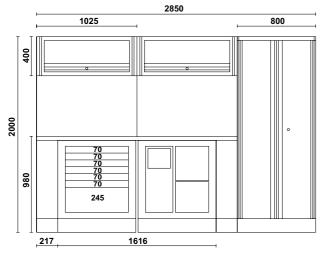


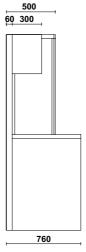
# **Workshop equipment combination**

#### **Combination comprising:**

- Two-door tool cabinet (C55A2)
- Workbench (C55B0/2)
- Fixed module with 7 drawers (C55M7)
- Fixed service module (C55MS)
- Tool panel with suspended cabinets (C55/2PM)









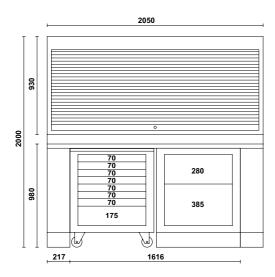


# Workshop equipment combination

#### **Combination comprising:**

- Workbench (C55B0/2)
- Mobile roller cab module with 8 drawers (C55C8)
  Fixed module with 2 storage drawers (C55M2)
  Wall tool system with shutter (C55PS-0)







#### **WORKBENCH**

Choosing the workbench means the first step in any workshop furniture project. We at Beta offer pre-arranged solutions in versions 2, 2.8 and 4 metres in length (pages 11÷13), in grey and orange colours. However, you can configure the workbench according to your requirements, choosing the worktop (page 15) and the legs (page 14), which can be used for both sides, are fitted with vertically adjustable feet and are available in single and double versions, with power sockets and hose or cable reels.

The **modules** under the workbenches are the heart of the project: mobile or fixed, with drawers or service equipment (pages 16÷19).

The modular system also provides several different solutions for the **upper part**: plain, suspended or shuttered panels, which can accommodate power sockets (pages 20÷24).

Furthermore, a wide range of **accessories** allows you to complete the project, adapting it to your requirements (page 28).

The modular project can be extended and changed in time, as requirements and available spaces vary.















Two versions differ in worktop colour

#### 2-m-long workbench

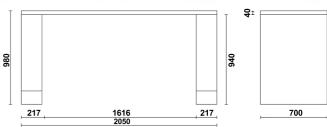
Worktop (2050x700 mm) covered with a shockproof, non-scratch PVC coat, resistant to hydrocarbons

- Holes for a vice (1599F/150, to be ordered separately)
- Can accommodate 2 modules under worktop
- · Vertically adjustable feet









# C55PRO B/2





Two versions differ in worktop colour

#### 2-m-long workbench

Worktop (2050x700 mm) covered with a shockproof, non-scratch PVC coat, resistant to hydrocarbons **Built-in sockets and roller:** 

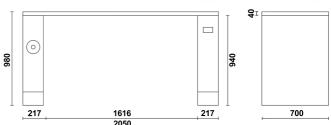
- Schuko socket+16+10A
- EU Plug 10A
- Compressed air outlet and roller, Ø 8 mm. Hose length: 10 m
- Holes for a vice (1599F/150, to be ordered separately)
- Can accommodate 2 modules under worktop
- · Vertically adjustable feet











C55B/2,8





Two versions differ in worktop colour

#### 2.8-m-long workbench


Worktop (2850x700 mm) covered with a shockproof, non-scratch PVC coat, resistant to hydrocarbons

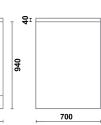
- Holes for a vice (1599F/150, to be ordered separately)
- Can accommodate 3 modules under worktop
- Vertically adjustable feet











C55PRO B/2,8





Two versions differ in worktop colour

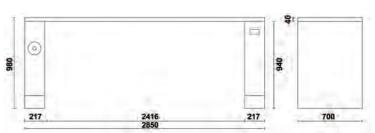
#### 2.8-m-long workbench

Worktop (2850x700 mm) covered with a shockproof, non-scratch PVC coat, resistant to hydrocarbons Built-in sockets and roller:

- Schuko socket+16+10A
- EU Plug 10A
- Compressed air outlet and roller Ø 8 mm.
   Hose length: 10 m
- Holes for a vice (1599F/150, to be ordered separately)
- Can accommodate 3 modules under worktop
- · Vertically adjustable feet















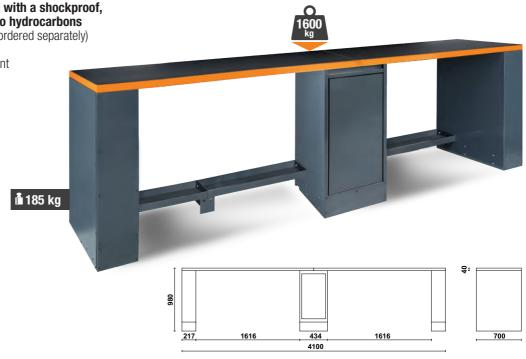


Two versions differ in worktop colour

#### Double 4-m-long workbench with central leg

Worktop (4100x700 mm) covered with a shockproof, non-scratch PVC coat, resistant to hydrocarbons

- Holes for a vice 1599F/150 (to be ordered separately)
- Vertically adjustable feet
- Double central leg with compartment and slide-away door, 350x750 mm











#### Double 4-m-long workbench with central leg

Worktop (4100x700 mm) covered with a shockproof, non-scratch PVC coat, resistant to hydrocarbons **Built-in sockets and roller:** 

- Schuko socket+16+10A
- EU Plug 10A
- Compressed air outlet and roller Ø 8 mm. Hose length: 10 m
- Holes for a vice (1599F/150, to be ordered separately)
- Vertically adjustable feet
- Central double leg with slide-away door compartment, 365x750 mm







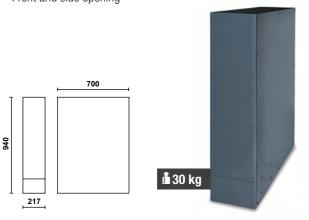


# C55B/G

**3** 055000096

#### Universal leg for workbench

- With vertically adjustable feet
- Can be used for both workbench sides
- Front and side opening



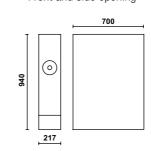
### C55B/GAA

**4** 055000099

#### **Universal leg for workbench** with built-in hose reel

• Built-in automatic hose reel for compressed air or cold water (Ø 8 mm) item 1901BM/8

- Hose length: 10 m
- With vertically adjustable feet
- Front and side opening



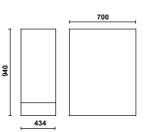


# C55B/GDS

**3** 055000291

#### **Double leg for adjoining** workbenches

- Compartment with slide-away door, 365x750 mm
- With vertically adjustable feet

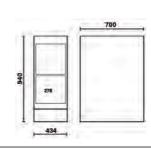




### C55B/GDP<u>New Item</u>

#### **Double leg for adjoining** workbenches

- Paper roll holder compartment
- Compartment with door
- · With vertically adjustable feet



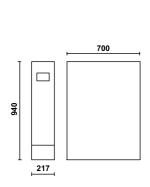


**3** 055000097

#### **Universal leg with power sockets** for workbench

- Schuko socket+16+10A
- EU Plug 10A
- With vertically adjustable feet

Front and side opening

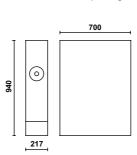




**3** 055000094

#### Universal leg with built-in electrical cable reel for workbench

- Built-in automatic cable reel with Schuko type socket item 1848.
- Cable length: 15 m
- Thermally protected
- With vertically adjustable feet
- Front and side opening





C55/PL-1,024





#### 1-m-long worktop for extension of workbench

Painted sheet metal worktop (1024x700 mm) covered with a shockproof, non-scratch PVC coat, resistant to hydrocarbons



**i** 21 kg

C55B PT/2





Two versions differ in worktop colour

#### 2-m-long worktop, for workbench

Painted sheet metal worktop (2050x700 mm) covered with a shockproof, non-scratch PVC coat, resistant to hydrocarbons Holes for a vice (1599F/150, to be ordered separately)

**i** 43 kg

2050

C55B PT/2,8





Two versions differ in workton colour

#### 2.8-m-long worktop, for workbench

Painted sheet metal worktop (2850x700 mm) covered with a shockproof, non-scratch PVC coat, resistant to hydrocarbons Holes for a vice (1599F/150, to be ordered separately)

**å** 61 kg



### C55RB

Scratch-proof PVC coat resistant to hydrocarbons

for 700x700mm long workbench

**.....** 055000199

for 1-m-long workbench

**.....** 055000198



for 2-m-long workbench

**3** 055000195

for 2.8-m-long workbench

**.....** 055000196



1599F/150

Parallel bench vice with hardened top and slides

L1 BxH Ø A Max 150 mm 125x62 mm 13 mm 200 mm

C55B/VS

Lower workbench bracket for workshop workbenches

Dimensions: 800x230x60 mm

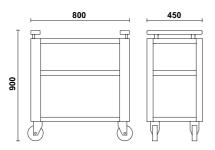


#### **WORKBENCH MODULES**

# C55T3

#### **Trolley**

- 3 tops covered in antislip ribbed rubber
- Ergonomic handle
- Two fixing options for central worktop
- Four castors Ø 100 mm:
   2 fixed and 2 steering with brake
- Static load capacity: 200 kg (distributed between 3 shelves)







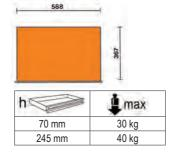
#### Mobile roller cab with 7 drawers

7 drawers (588x367 mm), with ball bearing slides

- 4 castors Ø 100 mm, 2 fixed (one with brake) and 2 steering
- Aluminium opening system throughout length of drawer
- Drawer bases protected by foamed rubber mats
- Front centralized lock
- Can be fitted with foam trays



937



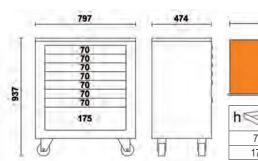


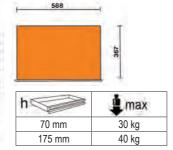
# C55C8 --- 055000206

#### Mobile roller cab with 8 drawers

8 drawers (588x367 mm) with ball bearing slides

- 4 castors Ø 100 mm, 2 fixed (one with brake) and 2 steering
- Aluminium opening system throughout length of drawer
- Drawer bases protected by foamed rubber mats
- Front centralized lock
- Can be fitted with foam trays





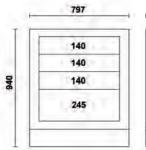


#### **FIXED WORKBENCH MODULES**

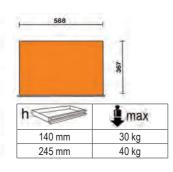
# C55N4

#### **Fixed module with 4 drawers**

- 4 drawers (588x367 mm) with ball bearing slides
- Aluminium opening system throughout length of drawer
- Drawer bases protected by foamed rubber mats
- Front centralized lock







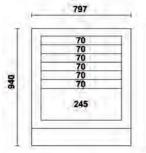


# C55M7

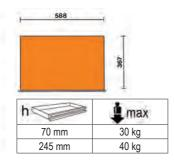
#### **Fixed module with 7 drawers**

7 drawers (588x367 mm) with ball bearing slides

- · Aluminium opening system throughout length of drawer
- Drawer bases protected by foamed rubber mats
- Front centralized lock
- Can be fitted with foam trays







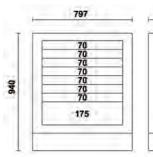


# C55M8

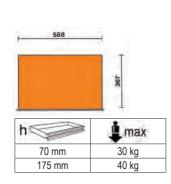
#### Fixed module with 8 drawers

8 drawers (588x367 mm) with ball bearing slides

- Aluminium opening system throughout length of drawer
- Drawer bases protected by foamed rubber mats
- Front centralized lock
- Can be fitted with foam trays









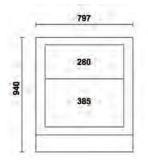
#### **FIXED WORKBENCH MODULES**

# C55M2

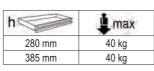
#### **Fixed module with 2 drawers**

2 drawers (588x367mm) with ball bearing slides

- · Aluminium opening system throughout length of drawer
- Drawer bases protected by foamed rubber mats
- Front centralized lock









# C55MS

#### **Fixed service module**

- Built-in waste bin
- Perforated paper roll compartment
- Storage drawer, 305x270 mm





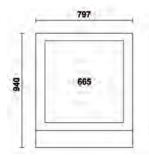




# C55CS 055000208

#### Fixed module for separate waste

- Pull-out waste compartment (588x465 mm) with ball bearing slides
- 2 capacious pull-out interior containers for sorting waste









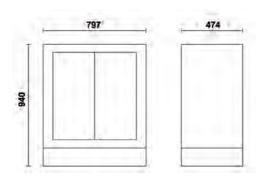


#### **FIXED WORKBENCH MODULES**

# **.....** 055000205

#### **Fixed two-door module**

- Push Pull opening
- With lock
- Interior shelf, vertically adjustable

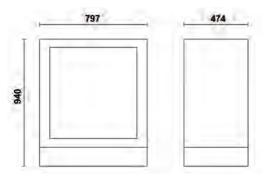




# **.....** 055000210

#### **Fixed oil distribution module**

- 2 reels with 7m 1/2" hose includedComplete with 2 oil guns with digital litre counter with automatic drip catcher.
  - max. delivery rate: 0÷35 l/min viscosity: 8÷5000 mPas





**BACK** 







### 1 m

#### **WALL SYSTEMS**



#### C55PFA-1,0

**3** 055000316

Self-supporting perforated panel, 1-m-long

Perforated steel tool panel (1024x25x1000 mm)



#### C55PM

**3.** 055000302

#### Suspended cabinet, 1-m-long

Dimensions: 1024x400x300 mm; fitted with gas springs, making it easier to open and close door

#### C55PT1,0X0,6

**3.** 055000314

#### **Under-cabinet panel, 1-m-long**

Dimensions: 1024x25x620 mm



#### C55PM

**3.** 055000302

#### Suspended cabinet, 1-m-long

Dimensions: 1024x400x300 mm; fitted with gas springs, making it easier to open and close door

#### C55PTE-1,0

**3.** 055000319

#### **Under-cabinet panel, 1-m-long**

Dimensions: 1024x25x620 mm

Accommodates 2 power sockets (not included)



#### C55PM

#### Suspended cabinet, 1-m-long

Dimensions: 1024x400x300 mm; fitted with gas springs, making it easier to open and close door

#### C55PT1,0X0,6

**3** 055000314

#### **Under-cabinet panel, 1-m-long**

Dimensions: 1024x25x620 mm


#### C55/PF

**3.** 055000307

### Perforated under-cabinet panel, 1-m-long

Perforated tool panel (1024x620 mm) designed to match **C55PT1,0X0.6** 







# C55/2PM

**3** 055000301

# Tool wall system with 2 suspended cabinets

- 2 suspended cabinets,1024x400x300 mm, fitted with gas springs, making it easier to open and close doors
- 2 wall panels, 1024x620 mm; can accommodate perforated tool panels C55/PF (to be ordered separately)
- Supplied with framework
- Matches 2-m-long workbench





#### C55PFA-1,0

<u>\_\_\_ 055000316</u>

### Self-supporting perforated panel, 1-m-long

Perforated steel tool panel (1024x25x1000 mm)



#### C55PM

**3.** 055000302

#### Suspended cabinet, 1-m-long

Dimensions: 1024x400x300 mm; fitted with gas springs, making it easier to open and close door


#### C55PTE-1,0

**3.** 055000319

#### **Under-cabinet panel, 1-m-long**

Dimensions: 1024x25x620 mm **Accommodates 2 power sock** 

Accommodates 2 power sockets (not included)



#### C55PM

**3.** 055000302

#### Suspended cabinet, 1-m-long

Dimensions: 1024x400x300 mm; fitted with gas springs, making it easier to open and close door

#### C55PT1,0X0,6

<u>---</u> 055000314

#### **Under-cabinet panel, 1-m-long**

Dimensions: 1024x25x620 mm

#### **C55/PF**

### Perforated under-cabinet panel, 1-m-long

Perforated tool panel (1024x620 mm) designed to match **C55PT1,0X0,6** 



# C55P/2MDX-SX

Right/left wall uprights, pair



### C55P/MCD

**3.** 055000257

Double central intermediate uprights





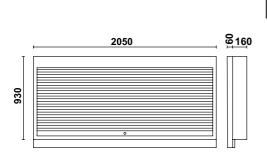






#### **Tool wall system with shutter**

- Aluminium shutter, vertically adjustable, with lockRemovable perforated tool panel
- Supplied with framework
- 50-hook GPS kit included
- Matches 2-m-long workbench







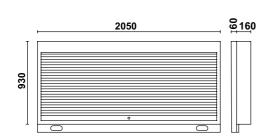






#### **Tool wall system** with shutter accommodating 2 power sockets

- Aluminium shutter, vertically adjustable, with lock
- Removable perforated tool panel
- Supplied with framework
- 50-hook GPS kit included
- · Accommodates power sockets (not included)
- Matches 2-m-long workbench





#### **WALL SYSTEMS ASSORTMENTS**

5958U

# Assortment of 85 tools for universal use hooks included







5957U-P

Assortment of 133 tools for universal use hooks included



Qu	antity/Description	Beta N.
6	pin punches 2 ÷ 8 mm	31/SP6
6	2 drift punches, 1 centre punch, 3 flat chisels with metal holder	38/SP6
17	combination wrenches 6÷22 - 24 - 27 - 30 - 32 mm	42NEW/S17X
12	double open end wrenches 6x7 ÷ 30x32 mm	55/S12X
8	offset hexagon key wrenches 2 ÷ 10 mm	96T/S8
8	offset key wrenches, for Torx <sup>®</sup> head screws ○ T9 ÷ T40	97TX/SC8
1	adjustable wrench 250 mm	111
13	1/2" square drive hexagon sockets with rail ○ 10 ÷ 22 mm	920A/SB13
8	1/2" square drive hexagon sockets with rail ○ 23 ÷ 32 mm	920A/SB8
7	socket drivers for cross head Phillips® screws  ◆ ◆ 1,2x65 - 1,2x8 - 1,6x9 - 2x12mm - PH1-PH2-PH3	920LH/SB7
1	circlip pliers straight, internal ⊙ 180 mm	1032
1	circlip pliers bent, internal © 170 mm	1034
1	circlip pliers straight, external • 175 mm	1036
1	circlip pliers bent, external   175 mm	1038
1	slip joint pliers boxed joints 250 mm	1048
1	self - locking pliers 240 mm	1052
1	tin snips 250 mm	1112
1	electrician's scissors, straight blades	1128BMX
8	set of screwdrivers 2,5x50 - 3x75 - 4x100 - 5,5x125 -	1263/D8
•	6,5x150 - PH0 - PH1 - PH2	1270
2 1	engineer's hammer 300 - 600 g	1370
-	soft face hammer 35	1390
1	measuring tape 5 m	1692/5
1	flexible magnetic pick-up tool	1712E/2 1717A
1	two cutting edges scraper 200 mm	1717A 1717B
5	three - cutting edges scraper 200 mm second cut files 200 mm	1717B 1719BMA8/S5
1	metal oil can 200 cc	17 19DIVIAO/33
i	snap - off blade utility knife	1771BM
i	1/2" drive extension bar 125 mm	920/21
i	1/2" drive extension bar 250 mm	920/22
1	1/2" drive universal joint	920/25
1	1/2" drive sliding T-handle	920/42
1	1/2" drive reversible ratchet ®	920/55
1	pry bar	963
1	Diagonal cutting nippers ₹ 160 mm	1082BM
1	Heavy-duty diagonal cutting nippers ₹ 160 mm	1084BM
1	toggle lever assisted end cutting nippers \$\mathbb{L}\$ 180 mm	1092V
1	half-round needle nose pliers = 180 mm	1150BM
1	Extra-long needle nose pliers    160 mm	1166BM
1	Extra-long bent needle nose pliers ● 160 mm	1168BM
2	screwdrivers for cross head Phillips® screws	1260
	● 8x200 - 10x200 mm	
1	screwdrivers for cross head Phillips® screws ◆ PH3 8x150mm	
1	sliding gauge	1650
1	hacksaw frame, aluminium handle 420 mm	1725



**Solutions** 

2m + 0.80





#### C55PFA-0,8

055000315

Self-supporting perforated panel, 0.8-m-long

Perforated steel tool panel (800x25x1000 mm)



# C55P/MCD

**.....** 055000257

Double central intermediate uprights



#### C55PM/M0,8

**3.** 055000312

#### Suspended cabinet, 0.8-m-long

Dimensions: 800x400 mm; fitted with gas springs making it easier to open and close door

#### C55PTE-0.8

**3** 055000318

#### **Under-cabinet panel, 0.8-m-long**

Dimensions: 800x400 mm

Accommodates 1 power socket (not included)





#### C55PM/M0,8

**3** 055000312

#### Suspended cabinet, 0.8-m-long

Dimensions: 800x400 mm; fitted with gas springs making it easier to open and close door

#### C55PT0,8X0,6

055000313

#### **Under-cabinet panel, 0.8-m-long**

Dimensions: 800x25x620 mm

#### C55/1PF

### Perforated under-cabinet panel, 0.8-m-long

Perforated tool panel (800x620 mm)

#### **CORNERS**







Two versions differ in worktop colour

#### **Self-supporting complete corner**

- Worktop (700x700 mm) with leas
- 2 upper tool wall systems complete with 2 fixing shelves (670x160 mm)





worktop colour

#### Corner worktop, 700x700 mm combination with legs

Painted sheet metal worktop (700x700 mm) covered with a shockproof, non-scratch PVC coat, resistant to hydrocarbons



C55B/1





#### **Extension workbench, 1-m-long**

Worktop (1024x700 mm) covered with a shockproof, non-scratch PVC coat, resistant to hydrocarbons

 Universal leg with vertically adjustable feet 1 fixed module: 7 drawers (588x367 mm) with ball bearing slides



To be used in combination with C55KAI



# **3** 055000370

#### **Upper corner with** tool wall systems

- 2 perforated tool wall systems (700x1000 mm)
- 2 fixing shelves (670x160 mm)



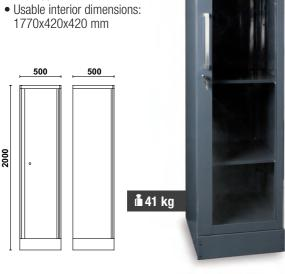




**New Item** 

#### **Sheet metal tool** cabinet with clear polycarbonate door

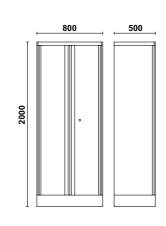
- 3 removable, vertically adjustable shelves
- With lock



# C55AT2 New Item

#### Sheet metal tool cabinet with clear polycarbonate door

- 3 removable, vertically adjustable shelves
- With lock
- Usable interior dimensions: 1770x700x420 mm





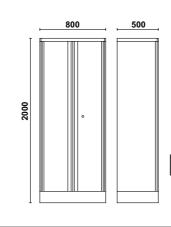
#### **Sheet metal** single-door tool cabinet

• 3 removable, vertically adjustable shelves



#### Sheet metal two-door tool cabinet

- 3 removable, vertically adjustable shelves
- With lock
- Usable interior dimensions: 1770x700x420 mm






# C55A1/R42

**3** 055000461

Interior shelf for tool cabinet C55A1



## C55A2/R70

**3.** 055000462

Interior shelf for tool cabinet C55A2



700x400 mm

#### **Cargo cabinets**

Developed on the basis of accurate research conducted with trained, professional users, they provide ideal solutions for working comfortably and rationally.

The opening system of the perforated panels of the two doors also allows

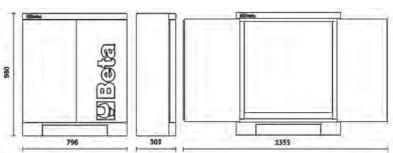
the interior surface to be made the most of.


#### Caratteristiche principali:

- 1 drawer with ball bearing slides.
- Easy tool layout according to users' needs.
  Easy wall mounting by means of two slots located at the back of the cabinet.
  Safety lock for both drawers and doors.
- Empty thermoformed tray for 1/2" sockets and accessories.









### C45LMP


**4.** 045000320

#### **LED lamp for workshop equipment** combination C45 - RSC55

- Length: 630 mm
- Easy to fix under wall cabinet through adhesives
- ON/OFF switch
- 570 lumens

Input: 100-240V 0,6A Output: 12V 1.50A 18.0W





#### **Wall-mounted bottle** holder rack, made of steel



### PM/6C

**3.** 088880440

#### 6-tray tool holder, made of plastic, with support

• Interior dimensions of trav: 80x60 mm



### PM/5C

**3** 088880450

#### 5-tray tool holder, made of plastic, with support

• Interior dimensions of tray: 95x120 mm



#### KIT/GPS

**.....** 088880119



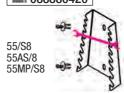




	Ø
088880250	6,5
088880251	9,5
088880252	13
088880253	16
088880254	19
088880255	25

#### S55/8

**088880420** 

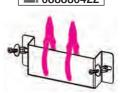


#### S55/12

55/S12 55/S12X 55AS/12 55MP/S12

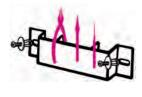
#### ST2P

. 088880422

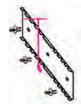


#### **TSPP**

**088880402** 

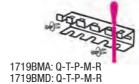


#### \$952/10



#### S1719BM

. 088880404



#### SGN

**.....** 088880405



1260N-1262N-1269N/PZ 1201N-1202N-1209N/PZ

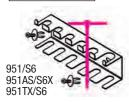
#### S42/17

**088880428** 



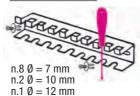
#### S951/6

**088880429** 



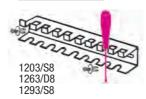
#### SPG11

088880910



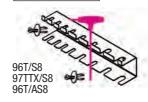
#### \$1203/8

. 088880430



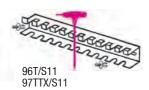
#### S96T/8

**088880431** 



#### 96T/SPV

. 000960958





#### YOUR COLOURS FOR YOUR WORKSHOP

RSC55 allows you to order the benches and tool wall system with shutter in a neutral (grey) version and customize the vertical coloured inserts by choosing from 7 different adhesive tapes.

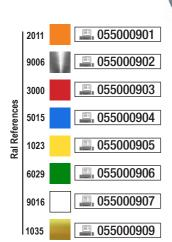
# 1. Order your modules in a neutral colour

# 2. Order the vertical insert

Now choose the colour to your taste or according to your company's colours.

### C55STR Adhesive tape 25 m

allows to tailor the vertical tapes of garage furniture item C55







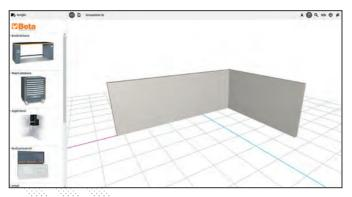






# **IMAGINE AND CREATE...**

# Configure your workshop in 3D online



#### STEP 1


#### Draw the walls


Create the walls according to the dimensions of your workshop.

#### STEP 2

#### Design your workbench system


Select and assemble the component parts, to make your own combination.





### www.rsc55.com





#### STEP 3

#### View the result in 3D

The combination is immediately displayed in 3D and can be viewed from different angles.



### STEP 4

#### Request a quote

Print the detail of the arrangement in PDF format and take it to your dealer to get a quote.



# **CUSTOMIZED MODULES ON REQUEST**

# Fill your drawers with customized modules in six steps

(Max size: 1100 x 600 mm)

Determine your needs and send your project to the Beta dealer

We will receive and codify your initial assortment of the project

We will execute the design



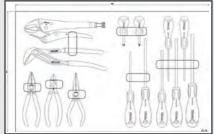




We will submit the final layout for your approval

We will build the soft modules in Beta's factory in Sovico

We will deliver the tools in the customized modules















email:cmc@cmc.pt

web:www.cmc.pt







