

Speedfit Air Products



COMPRESSED AIR SYSTEMS
PNEUMATIC FITTINGS
LLDPE TUBE

www.cmc.pt



The John Guest Group has a long established reputation as a world leading manufacturer of push-fit fittings, tube and other fluid control products. A reputation built on producing consistently high quality products with an ongoing commitment to value engineering and product development.



Quality Manufacture

A commitment to quality is at the heart of the John Guest philosophy.

The strictest control is maintained by virtue of the fact that design and manufacture is carried out in modern purpose built manufacturing centres in west London and at Maidenhead in Berkshire.





Maintaining control over the whole process from initial tool design and tool making through to final assembly and testing ensuring that only products of the highest quality are produced.

The company believe it is this commitment to quality that has led to it receiving prestigious awards from many of the world's leading testing and approvals organisations.

John Guest is a preferred supplier to many international companies.













Contents

Compressed Air Pipe and Fittings



A push-fit system of fittings and pipe which means a compressed air supply can be installed quickly and easily with much reduced production down time.

05 - 24

Pneumatic Fittings

Metric Size Fittings	Metric Size Fittings in 4 to 12mm sizes. Selected items have Superthread. A unique thread with integral seal suitable for 5 different thread forms.	25 - 40
Banjo Flow Controls	Banjo Flow Controls, compact envelope size and precise adjustment.	41 - 42
Miniature Fittings	Miniature Fittings, specially designed for miniature pneumatics applications.	43 - 44
Imperial Size Fittings	Inch Size Fittings in 5/32" to 1/2" sizes.	45 - 56

Speedfit® Air Products

Accessories

Accessories

Tube Cutters, Flow Bend Clips, Collet Covers and Tube Inserts.

57 - 58

Tubing



Strong but flexible and available in 8 colours.

59 - 60

Technical Specifications

Compressed Air Products	23 - 24
Pneumatics Fittings	63 - 64
Product Selection and Installation, Maintenance and Replacement, Cleaners and Sanitising, and Warranty	65 - 66

The easy to use push-fit system for Compressed Air

The John Guest range of push-fit fittings and pipe provide the ideal connection from compressor receiver to air line service components through to complete ring main and take off points. A compressed air system can be installed quickly and easily, compared with other installation methods, time savings of at least 50% are easily achievable.



No need to prepare threaded pipe or solvent, all the connections can be made with a simple push-fit action. The system is then immediately ready for use. Complex systems can be assembled much more rapidly than with traditional methods and because fittings are easy to disconnect, systems can be altered or extended with much reduced production down time.

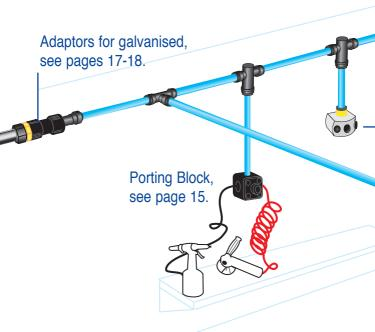
The fittings are produced in either a tough engineering plastics material or in brass in sizes 12mm to 28mm. They are intended for use with John Guest nylon, aluminum pipe or copper and can also be used on vacuum application.



- Safe, secure, leakproof
- Easy to alter or extend a system
- Lightweight and easy to handle
- No corrosion, reduced maintenance

John Guest®

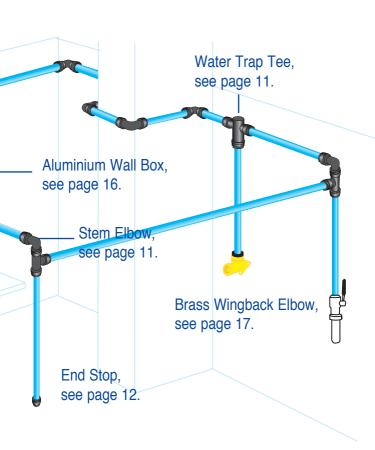
COMPRESSED AIR SYSTEM



Complex systems easy to produce.



Speedfit® Air Products



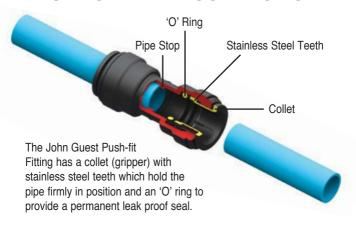


- 3. Easy to use in confined spaces
- 4. Complex systems easy to achieve

[M]

5. System complete in 2 days

EASY TO MAKE A CONNECTION



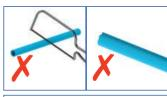
THREE EASY STEPS

Fittings and pipe should be kept clean and undamaged before use.

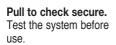
Cut the pipe square. We recommend the use of the JG Pipe Cutter.



DO NOT use a hacksaw. To avoid damage to the 'O' ring remove burrs and sharp edges.



Push up to pipe stop.





To disconnect, ensure the system is depressurised. Push the collet towards the fitting and remove the pipe. The fitting can be reused.



28MM FITTINGS



28mm fittings also have a collet with stainless steel teeth and an 'O' ring.

After inserting the pipe, a screw cap is turned approx 1/4 turn. This locks the collet in place and reduces lateral and sideways movement of the pipe.



To disconnect, turn the screw cap 1/4 turn, push in the collet and remove the pipe. The fitting and pipe can be reused.



Nylon, Copper & Aluminium Pipe

Whilst we recommend the use of John Guest Rigid Nylon Pipe, John Guest Fittings can also be used with copper or aluminium pipe.



John Guest®

UNIQUE FEATURES

STEM ELBOW

Designed to simplify pipe connections in restricted spaces, the Stem Elbow gives an instant swivel fitting so a pipe can be orientated in any direction.



Can be used with an elbow to make 'U' turn connection.



Can be used with a Tee.

Please note a collet cover cannot be used on a Speedfit end assembled with the stem of a 22mm Stem Elbow.

WATER TRAP TEE

The new Water Trap Tee from John Guest solves the on-going problem of moisture in acompressed air system and provides the easy alternative to the need to install "Swan Necks".



The ingenious inside arrangement of the fitting allows air to flow, with minimum head loss, from the main to take-off point without allowing water to follow. The moisture is retained in the line to be drawn off at some suitable location.

Installation

It is of vital importance for the correct function of the Water Trap Tee that the air distribution system be nearly horizontal and that the outlet port be facing downwards.

Speedfit® Air Products

WATER TRAP TEE CONVERTOR

The Water Trap Tee Convertor is a simple convenient way of converting a standard John Guest 28mm Tee to a Water Trap Tee.

This will stop condensing water entering the vertical take off spur.

The air supply needs to be installed with the correct fall and water drain points regularly vented.

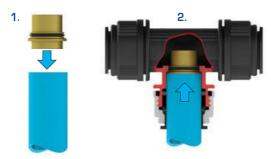
To Assemble

Use either John Guest 28mm Nylon Pipe or 28mm copper pipe. The pipe to be cut square and be free of burrs.

Press the shorter spigot into the pipe. The fit on copper pipe will be loose, this will not affect the function.

Push the pipe and convertor up to the pipe stop of the centre leg of the tee.

Turn the screw cap approx 1/4 turn to lock the pipe in position.



END STOP

The End Stop can be used to provide a permanent connection or a temporary shut off. Because it is easy to disconnect the fitting from the pipe, the End Stop can be put in place to be removed at a later date to allow a system to be extended or modified.



John Guest[®]

COMPRESSED AIR FITTINGS

A push-fit system of fittings and pipe which means a compressed air system can be installed quickly and easily with much reduced production down time. It is also easy to rearrange and extend a system.

STRAIGHT ADAPTOR



PART NO.	PIPE OD		THREAD BSP
PM011213E	12	х	3/8
PM011214E	12	х	1/2
PM011513E	15	х	3/8
PM011514E	15	х	1/2
PM011516E*	15	х	3/4
PM011814E	18	х	1/2
PM012216E	22	х	3/4
PM012818E	28	х	1

^{*}No thread seal

EQUAL ELBOW



PIPE OD		
12 15 18 22		
28		

STRAIGHT CONNECTOR



PART NO.	PIPE OD
PM0412E	12
PM0415E	15
PM0418E	18
PM0422E	22
PM0428E	28

Speedfit® Air Products

EQUAL TEE



PART NO.	PIPE OD	
PM0212E	12	
PM0215E	15	
PM0218E	18	
PM0222E	22	
PM0228E	28	

REDUCING TEE



PART NO.	PIPE OD ENDS	TUBE OD BRANCH
PM3018AE	18	- 15
PM3022AE	22	- 15

STEM ADAPTOR



Converts push-fit end to male thread

PART NO.	STEM OD		THREAD BSP
PM051213E	12	х	3/8
PM051214E	12	Х	1/2
PM051513E	15	Х	3/8
PM051514E	15	Х	1/2
PM051814E	18	Х	1/2
PM052214E	22	X	1/2
PM052216E	22	х	3/4

John Guest Adaptability

Standard **Super Speedfit®** products can be coupled together to form integral new fittings.



TWO WAY DIVIDER



PART NO.	TUBE OD	
PM2315E	15	

REDUCER





PART NO.	STEM OD		PIPE OD
PM061510E	15	-	10
PM061512E	15	-	12
PM061815E	18	-	15
PM062215E	22	-	15
PM062218E	22	-	18
PM062815E	28	-	15
PM062822E	28	-	22

STEM ELBOW



PART NO.	PIPE OD		STEM OD
PM221212E	12	-	12
PM221515E	15	-	15
PM221818E	18	-	18
PM22222E	22	-	22

Stem can swivel in any direction, see page 11.

WATER TRAP TEE



PART NO.	PIPE OD ENDS
PMTT22E	22

Solves the problem of moisture in a compressed air system, see page 11.

U-BEND



PART NO.	SIZE
PMUB15E	15

END STOP



Provides permanent or temporary shut off, see page 12.

PART NO.	PIPE OD
PM4612E	12
PM4615E	15
PM4618E	18
PM4622E	22

PORTING BLOCK





Supplied with blanking plugs.

PART NO.

JG-L-WSK 5 x 1/2" Connections

ALUMINIUM WALL BOX



PART NO.	SIZE
JGWALLBOX1/2	1/2
JGWALLBOX3/4	3/4

1/2 or 3/4 female thread on the top. Both products have 3 x 1/2" female threads on the side. Supplied with blanking plugs.

PLUG



PART NO.	STEM OD	COLOUR
PM0812R	12	RED
PM0815E	15	BLACK
PM0818E	18	BLACK
PM0822E	22	BLACK
PM0828E	28	BLACK

COMPRESSED AIR FITTINGS BRASS FITTINGS

BRASS WINGBACK ELBOW



PART NO.	PIPE OD		THREAD
PM15WB PM22WB	15 22	•	1/2 BSP 3/4 BSP

BRASS STRAIGHT ADAPTOR



PART NO.	PIPE O	D	THREAD
MM011504N	l 15	х	1/2 BSPT
MM012206N	22	X	3/4 BSPT
MM012808N	1 28	¥	1 BSPT

MALE BRASS STEM ADAPTOR



Converts push-fit end to male thread.

PART NO.	STEM C	D	THREAD
MM051504	N 15	х	1/2 BSPT
MM052206	N 22	х	3/4 BSPT
MM052818	N 28	X	1 BSP
MM052226	N 22	х	3/4 NPT
MM052228	N 22	X	1 NPT
MM052828	N 28	X	1 NPT

FEMALE BRASS STEM ADAPTOR



PART NO.	STEM C	D	THREAD
MM501514N	15	х	1/2 BSP
MM502216N	22	Х	3/4 BSP

Converts push-fit end to female thread.

WATER TRAP TEE CONVERTOR




PART NO.	SIZE
WTC28	28
Converts a stand	lard tee to a

Water Trap Tee, see page 12.



Easy to extend a galvanised system.



John Guest fittings and pipe can form a stand alone system or be used to modify or extend an existing galvanised system.

COMPRESSED AIR PIPE

RIGID NYLON PIPE



PART NO.	SIZE MM X M
PA-RM1209-3M-20B	12 x 3
PA-RM1512-3M-20B	15 x 3
PA-RM1814-3M-20B	18 x 3
PA-RM2218-3M-20B	22 x 3
DA_RM2823_3M_10R	28 v 3

ALUMINIUM PIPE



PART NO.	SIZE MM X M
AL-RM1513-3M-20B	15 x 3
AL-RM1816-3M-20B	18 x 3
AL-RM2220-3M-20B	22 x 3
AL-RM2826-3M-10R	28 v 3

ALUMINIUM PIPE CUTTER



PART NO.	PIPE OD
JG-AL-CUTTER15	15
JG-AL-CUTTER18	18
JG-AL-CUTTER22	22
JG-AL-CUTTER28	28

DEBURRING TOOL



PART NO.	PIPE
	OD
	OD

JG-DEBURR

ACCESSORIES

RELEASE AID



PART NO.	PIPE OD	
15RA 22RA 28RA	15 22 28	

The action of pressure in a system could increase the grip of the collet. The Release Aid allows a firmer grip on the collet while removing the pipe.

COLLET COVERS



PART NO.	PIPE OD	COLOURS
PM1912E	12	BLACK
PM1915E	15	BLACK
PM1918E	18	BLACK
PM1922E	22	BLACK

Collet Covers prevent accidental removal or tampering with piping. The pipe can be inserted with the Collet Cover already attached to the fitting or the cover can slide into position afterwards.



We recommend covers be fitted when pipework is hidden inside walls, ceilings etc.

Collet Covers can be removed to allow the pipe to be disconnected as and when required.

PIPE CLIPS AND SPACERS





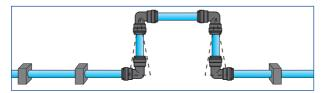
PCSE		BLACK
PART NO.		COLOURS
SPACER		
PC28E	28	BLACK
PC22E	22	BLACK
PC15E	15	BLACK
CLIP PART NO.	PIPE OD	COLOURS



INSTALLING A SYSTEM

Thermoplastics have different properties to steel pipes and so different techniques need to be employed for the installation of the system. For example plastic pipe expands considerably more than metallic pipe, so the method of constraining the pipe needs to be suitable for this expansion to take place. If the pipe is constrained at both ends it will buckle and generate side loads and stress in the pipe. This can be alleviated by an expansion bend in the pipe work. Pipe should be able to slide through mounting brackets. Plastic pipe work is much lighter than that of steel pipe work and so the mountings do not need to be as robust and using John Guest connectors means that the system can be easily modified to any new requirements quickly and without significant specialist tools such as threading equipment and pipe benders. Using John Guest connectors means that no solvents or adhesives need to be employed in the installation. The coefficient of linear expansion of Rigid Nylon pipe is approximately 0.00012 metre per metre length per °C.

John Guest compressed air equipment is suitable to use above ground and below ground but we would strongly suggest that if it is installed below ground that it is installed in conduit so that the pipe can expand with temperature fluctuations and can easily be removed for service or maintenance. John Guest Ltd. would remind all persons involved with installation and service of compressed air systems that reference should be made to "Approved Code of Practice - Safety of Pressure Systems" available from HMSO in the United Kingdom. For installation in other countries, the appropriate Codes of Practice should apply.

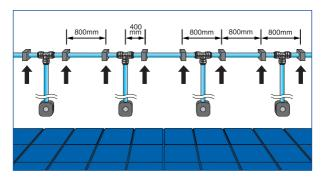


On long pipe runs, it is advisable to install an expansion bend, as shown in the diagram.

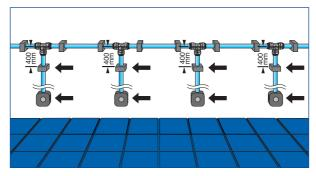
Condensate and dirt in the system

It is always desirable to have clean dry air at the outlets of a compressed air system, as condensate and dirt will affect the performance and life of ancillary equipment. We would strongly recommend that a filter be fitted to the system to clean the air and that John Guest Water Trap Tees be used to trap any residue condensate and this should be taken to a "drain off" facility to extract it from the system.

When installing a compressed air system, it is advisable to first attach the horizontal pipe clips and only attach the clips to the vertical pipes after a small amount of pressure has been applied to the system. This will ensure that the vertical pipes have positioned themselves correctly before they are clipped.

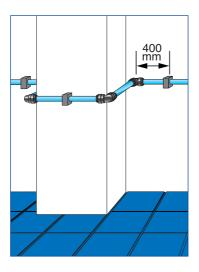


Phase 1: System without pressure

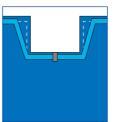


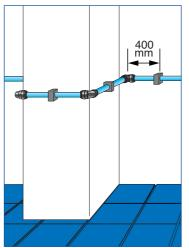
Phase 2: System with pressure

When installing around a column or pillar, maintain a distance of approximately 10cm between the wall and the pipe. Always maintain a distance of 400mm between the fittings and the pipe clip.

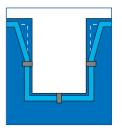


Column/Pillar smaller than 1 metre





Column/Pillar larger than 1 metre



Note: All compressed air systems should be equipped with an air line water trap, we recommend our PMTT22E Water Trap Tee for this purpose (as shown on page 11 of this brochure).

TECHNICAL SPECIFICATION - COMPRESSED AIR SYSTEM

Working Temperature Range

Minimum Working Temperature -20°C Maximum Working Temperature +70°C The above is for use with air. For below 0°C

Please consult our Customer Service Department.

Working Pressure

The John Guest Compressed Air System is suitable for the following temperatures and pressures.

Pressure
10 BAR
7 BAR

The above ratings are for air. For use with other fluids or at other temperatures and pressures please contact our Customer Service Department.

Pipe Types

John Guest fittings are intended for use with John Guest nylon pipe but are also suitable for use with a wide range of plastic and soft metal pipes including UPVC, ABS, Polyethylene, Nylon, mild steel and copper to the tolerances set out below. Soft plastic pipe, such as Nylon to have a minimum wall thickness of 1.5mm. The pipe must have a good quality surface and be damage free.

Pipe Tolerances

The John Guest fittings featured in this brochure are intended for pipes with outside diameters to the following tolerances.

Size	12mm to 28mm OD
Tolerance	+0.05 to -0.10mm OD

Maximum Torque Values

The following maximum torque values should be applied.

Size	3/8"	1/2"	3/4"	1"
Plastic threads	3.0Nm	3.0Nm	4.0Nm	4.0Nm
Metal threads	N/A	4.0Nm	5.0Nm	5.0Nm

It is recommended that all installations are checked prior to use to determine that a seal has been made. The maximum torque figures quoted for use with John Guest fittings are dependant on the mating thread conforming to the relevant British or International thread standard.

Do not over tighten plastic fittings as this could cause undue stress and eventual failure. Recommended torque figures are shown above and must be adhered to. John Guest recommend OEM Customers consider replacing threaded 'ports' with the modern method of using John Guest Cartridge Systems.

Material Specification

The fittings are made up of three components:

Bodies are produced in strong engineering plastic or in brass.

'O' Rings are Nitrile rubber.

Collets are produce in acetal copolymer with stainless steel teeth.

Applications

Pipe and fittings should be kept clean and undamaged before use. These products are designed for use with air. For other applications please contact our Customer Services Department.

The system is not recommended for use with explosive gases, petroleum spirits and other fuels or for central heating systems.

Installations - Our Recommendations

The pressure rating and installation guidelines of the tubing employed must also be considered during the design of compressed air system.

Pipe should be supported between 600mm to 800mm to prevent excessive laod being applied to the fitting(s). These supports should not be closer than 25mm from the end of the fitting.

John Guest fittings and pipe should only be connected after the air receiver and not direct to a compressor.

We recommend collet covers be fitted when pipework is hidden inside walls and ceilings.

It is recommended that all pipe and fittings installations are pressure tested after installation and before handing over to the final user.

Side Loads

John Guest products are not designed to be used whilst under side load as this may adversely affect their ability to function long-term. Always ensure tubes have good alignment with the fitting. They must also not be subjected to to any form of impact or other damage, such as being hit or dropped, even accidently. If fittings have damaged or suffered an impact, they should be replaced immediately. John Guest warranty does not cover loss caused by any form of damage.

Note: Aluminum pipe should NOT be connected direct to a compressor.

John Guest®

PNEUMATICS FITTINGS

Super Speedfit Push-in fittings have been specially designed for pneumatics applications. They provide a fast and secure way of connecting tubes and offer considerable advantages over conventional fittings.

Complex tubing systems can be assembled more rapidly than with traditional methods and because Super Speedfit fittings are easy to disconnect, fault finding and maintenance become much easier operations.

They are particularly useful for development, testing or training programmes where systems may need to be constantly reconfigured.

To make a connection, the tube is simply pushed in by hand; the unique John Guest collet locking system holds the tube firmly in place without deforming it or restricting flow.

See easy to make a connection on page 09 - 10.

Technical Specification shown on pages 63 - 64.






Speedfit® Air Products

USER BENEFITS

- · Specially designed for pneumatics
- · Suitable for plastic and soft metal tubes
- · Grips before it seals
- Quick disconnection and reusable
- · No tools needed
- Quality Manufacturer ISO 9001 listed since 1989
- · Up to 10 bar and vacuum application
- · Collet cover prevents accidental disconnection and allows colour coding
- · Fittings with prefix PM or PI are produced exclusively in Food and Drug Administration approved materials and are therefore recommended for food quality applications







Pneumatics

Metric Size Fittings

SuperThread

Selected metric size items have SuperThread, a unique thread seal developed by John Guest to enable male adaptors to be used with a variety of female thread forms. John Guest fittings with brass bodies incorporating the SuperThread can be used with BSP (Parallel), BSPT (Taper), NPTF, PF and PT metal thread forms.

The special Polyurethane seal feature means no sealant need be applied to make an airtight joint. There is no danger of tape entering the system.


Fittings with SuperThread also have countersunk throughbores to provide superior flow characteristics.

The design allows for a smaller compact body and reduced hexagon size.

Maximum Torque Values for SuperThread are shown on page 64.



SuperThread fits all these metal thread forms.

















STRAIGHT ADAPTOR / SUPERTHREAD



With integral seal.

Thread can be used with BSP, BSPT, NPT, PF and PT.

PART NO.	O. TUBE OD		SUPER THREAD
RM010411	4	х	1/8
RM010412	4	X	1/4
RM010511	5	Х	1/8
RM010512	5	X	1/4
RM010611	6	X	1/8
RM010612	6	Х	1/4
RM010811	8	Х	1/8
RM010812	8	X	1/4
RM010813	8	Х	3/8
RM011012	10	X	1/4
RM011013	10	X	3/8
RM011014	10	Х	1/2
RM011213	12	X	3/8
RM011214	12	X	1/2

STRAIGHT ADAPTOR / METRIC THREAD



PART NO.	TUBE OD		METRIC THREAD		
RM0104M5	4	х	M5		
RM0105M5	5	X	M5		
RM0106M5	6	х	M5		

BRASS STRAIGHT ADAPTOR / BSP THREAD



PART NO.	TUBE OD		THREAD BSP
MM010411	4	х	1/8
MM010611	6	X	1/8
MM010612	6	X	1/4
MM010812	8	X	1/4

STRAIGHT ADAPTOR / BSP THREAD



PART NO.	TUBE OD		THREAD BSP
PM010411E	4	х	1/8
PM010412E	4	х	1/4
PM010511E	5	х	1/8
PM010512E	5	х	1/4
PM010611E	6	х	1/8
PM010612E	6	х	1/4
PM010811E	8	х	1/8
PM010812E	8	х	1/4
PM010813E	8	х	3/8
PM011012E	10	х	1/4
PM011013E	10	х	3/8
PM011014E	10	х	1/2
PM011213E	12	х	3/8
PM011214E	12	х	1/2

STRAIGHT ADAPTOR / BSPT THREAD



PART NO.	TUBE OD		THREAD BSPT	
PM010401E	4	Х	1/8	
PM010402E	4	X	1/4	
PM010501E	5	X	1/8	
PM010502E	5	X	1/4	
PM010601E	6	X	1/8	
PM010602E	6	X	1/4	
PM010801E	8	X	1/8	
PM010802E	8	X	1/4	
PM010803E	8	X	3/8	
PM010804E	8	X	1/2	
PM011002E	10	X	1/4	
PM011003E	10	X	3/8	
PM011004E	10	X	1/2	
PM011203E	12	X	3/8	
PM011204E	12	X	1/2	
PART NO.	TUBE OD		THREAD NPTF	
PM010622E	6	х	1/4	

EQUAL STRAIGHT CONNECTOR



PART NO.	TUBE OD	
RM0404E	4	
RM0405E	5	
RM0406E	6	
RM0408E	8	
RM0410E	10	
RM0412E	12	

EQUAL STRAIGHT CONNECTOR



PART NO.	TUBE OD
PM0404E	4
PM0405E	5
PM0406E	6
PM0408E	8
PM0410E	10
PM0412E	12

REDUCING STRAIGHT CONNECTOR



PART NO.	TUBE OD		TUBE OD
PM200604E	6	-	4
PM200804E	8	-	4
PM200806E	8	-	6
PM201004E	10	-	4
PM201006E	10	-	6
PM201008E	10	-	8
PM201208E	12	-	8
PM201210E	12	_	10

EQUAL ELBOW



PART NO.	TUBE OD
RM0304E	4
RM0305E	5
RM0306E	6
RM0308E	8
RM0310E	10
RM0312E	12

EQUAL ELBOW



PART NO.	TUBE OD
PM0304E	4
PM0305E	5
PM0306E	6
PM0308E	8
PM0310E	10
PM0312E	12



REDUCING ELBOW CONNECTOR



PART NO.	TUBE OD		TUBE OD
PM210604E	6	-	4
PM210804E	8	-	4
PM210806E	8	-	6
PM211004E	10	-	4
PM211006E	10	-	6
PM211008E	10	-	8
PM211208E	12	-	8
PM211210E	12	-	10

STEM ELBOW



PART NO.	TUBE OD		STEM OD
PM220404E	4	-	4
PM220505E	5	-	5
PM220606E	6	-	6
PM220808E	8	-	8
PM221010E	10	-	10
PM221212E	12		12

SWIVEL ELBOW / SUPERTHREAD



With integral seal.

Thread can be used with BSP, BSPT, NPT, PF and PT.

PART NO.	TUBE OD		SUPER THREAD
RM090411	4	х	1/8
RM090412	4	X	1/4
RM090611	6	X	1/8
RM090612	6	X	1/4
RM090811	8	X	1/8
RM090812	8	X	1/4
RM091012	10	X	1/4
RM091013	10	X	3/8
RM091213	12	X	3/8
RM091214	12	X	1/2

SWIVEL ELBOW / METRIC THREAD



PART NO.	TUBE OD		METRIC THREAD	
RM0904M5	4	х	M5	
RM0906M5	6	X	M5	

SWIVEL ELBOW / BSP THREAD



PART NO.	TUBE OD	THREAD BSP
MM090411	4 x	1/8
MM090611	6 x	1/8
MM090612	6 x	1/4
MM090812	8 x	1/4

SWIVEL ELBOW / BSP THREAD



PART NO.	STEM OD		THREAD BSP
PM090411E	4	х	1/8
PM090412E	4	Х	1/4
PM090511E	5	х	1/8
PM090512E	5	х	1/4
PM090611E	6	Х	1/8
PM090612E	6	Х	1/4
PM090811E	8	Х	1/8
PM090812E	8	Х	1/4
PM090813E	8	Х	3/8
PM091012E	10	Х	1/4
PM091013E	10	Х	3/8
PM091014E	10	х	1/2
PM091213E	12	х	3/8
PM091214F	12	¥	1/2

Swivel Elbows/Tees can be made up by using an Equal Elbow (page 30), Equal Tee (page 33) and the appropriate Stem Adaptor (pages 37 and 38).



For sizes 15mm - 28mm see pages 13 - 19

SWIVEL ELBOW / BSPT THREAD



PART NO.	TUBE OD		THREAD BSPT
PM090401E	4	х	1/8
PM090402E	4	Х	1/4
PM090501E	5	Х	1/8
PM090502E	5	Х	1/4
PM090601E	6	Х	1/8
PM090602E	6	X	1/4
PM090801E	8	Х	1/8
PM090802E	8	Х	1/4
PM090803E	8	X	3/8
PM091002E	10	Х	1/4
PM091003E	10	Х	3/8
PM091004E	10	X	1/2
PM091203E	12	Х	3/8
PM091204E	12	Х	1/2

EQUAL TEE



PART NO.	TUBE OD
RM0204E	4
RM0205E	5
RM0206E	6
RM0208E	8
RM0210E	10
RM0212E	12

EQUAL TEE



PART NO.	TUBE OD
PM0204E	4
PM0205E	5
PM0206E	6
PM0208E	8
PM0210E	10
PM0212E	12

SWIVEL TEE / CENTRE LEG BSP THREAD



PART NO.	TUBE OD		THREAD BSP
PM100411E	4	х	1/8
PM100412E	4	Х	1/4
PM100511E	5	Х	1/8
PM100512E	5	Х	1/4
PM100611E	6	х	1/8
PM100612E	6	Х	1/4
PM100811E	8	Х	1/8
PM100812E	8	х	1/4
PM100813E	8	Х	3/8
PM101012E	10	Х	1/4
PM101013E	10	Х	3/8
PM101014E	10	Х	1/2
PM101213E	12	Х	3/8
PM101214E	12	х	1/2

SWIVEL TEE / CENTRE LEG BSPT THREAD



PART NO.	TUBE OD		THREAD BSPT
PM100401E	4	х	1/8
PM100402E	4	х	1/4
PM100501E	5	х	1/8
PM100502E	5	х	1/4
PM100601E	6	х	1/8
PM100602E	6	х	1/4
PM100801E	8	х	1/8
PM100802E	8	х	1/4
PM100803E	8	х	3/8
PM101002E	10	х	1/4
PM101003E	10	х	3/8
PM101004E	10	х	1/2
PM101203E	12	х	3/8
PM101204E	12	¥	1/2

Swivel Elbows/Tees can be made up by using an Equal Elbow (page 30), Equal Tee (page 33) and the appropriate Stem Adaptor (pages 37 and 38).

For accessories see page 57 - 58.



SWIVEL MALE RUN TEE / BSP THREAD



PART NO.	TUBE OD		THREAD BSP
PM110411E	4	х	1/8
PM110412E	4	Х	1/4
PM110511E	5	Х	1/8
PM110512E	5	Х	1/4
PM110611E	6	Х	1/8
PM110612E	6	Х	1/4
PM110811E	8	Х	1/8
PM110812E	8	Х	1/4
PM110813E	8	Х	3/8
PM111012E	10	х	1/4
PM111013E	10	Х	3/8
PM111014E	10	х	1/2
PM111213E	12	х	3/8
PM111214E	12	х	1/2

SWIVEL MALE RUN TEE / BSPT THREAD



PART NO.	TUBE OD	1	THREAD BSPT
PM110401E	4	х	1/8
PM110402E	4	Х	1/4
PM110501E	5	X	1/8
PM110502E	5	X	1/4
PM110601E	6	X	1/8
PM110602E	6	X	1/4
PM110801E	8	X	1/8
PM110802E	8	X	1/4
PM110803E	8	X	3/8
PM111002E	10	X	1/4
PM111003E	10	X	3/8
PM111004E	10	X	1/2
PM111203E	12	X	3/8
PM111204E	12	х	1/2

BRASS BULKHEAD CONNECTOR



PART NO.	TUBE OD		
RM070612	6		
RM070812	8		

BULKHEAD CONNECTOR



PART NO.	TUBE OD
RM1206	6
RM1208	8

BULKHEAD CONNECTOR



PART NO.	TUBE OD
PM1204E	4
PM1205E	5
PM1206E	6
PM1208E	8
PM1210E	10
PM1212E	12

REDUCER



PART NO.	STEM OD	TUBE OD	
PM060504E	5	-	4
PM060604E	6	-	4
PM060605E	6	-	5
PM060804E	8	-	4
PM060805E	8	-	5
PM060806E	8	-	6
PM061006E	10	-	6
PM061008E	10	-	8
PM061208E	12	-	8
PM061210E	12	-	10

Swivel Elbows/Tees can be made up by using an Equal Elbow (page 30), Equal Tee (page 33) and the appropriate Stem Adaptor (pages 37 and 38).



For sizes 15mm - 28mm see pages 13 - 19

ENLARGER



PART NO.	TUBE OD	STEM OD
PM130405E	5)	<u> </u>

PLUG



4mm - 12mm sizes in red. 8mm size also available in black Part No. PM0808E

PART NO.	STEM OD
PM0804R	4
PM0805R	5
PM0806R	6
PM0808R	8
PM0810R	10
PM0812R	12

STEM ADAPTOR / SUPERTHREAD



PART NO.	TUBE OD		SUPER HREAD
RM050612	6	х	1/4
RM050812	8	х	1/4

With integral seal.

Thread can be used with BSP, BSPT, NPT, PF and PT.

STEM ADAPTOR / METRIC THREAD



PART NO.	TUBE OD	METRIC THREAD
RM0504M5	4 >	M5

STEM ADAPTOR / BSP THREAD



PART NO.	STEM OD	THREAD BSP	
PM050411E	4	х	1/8
PM050412E	4	X	1/4
PM050511E	5	х	1/8
PM050512E	5	х	1/4
PM050611E	6	X	1/8
PM050612E	6	х	1/4
PM050811E	8	х	1/8
PM050812E	8	х	1/4
PM050813E	8	х	3/8
PM051012E	10	х	1/4
PM051013E	10	х	3/8
PM051014E	10	х	1/2
PM051213E	12	х	3/8
PM051214E	12	х	1/2

STEM ADAPTOR / BSPT THREAD



PART NO.	STEM OD		THREAD BSPT
PM050401E	4	х	1/8
PM050402E	4	X	1/4
PM050501E	5	х	1/8
PM050502E	5	х	1/4
PM050601E	6	X	1/8
PM050602E	6	х	1/4
PM050801E	8	X	1/8
PM050802E	8	х	1/4
PM050803E	8	х	3/8
PM051002E	10	х	1/4
PM051003E	10	х	3/8
PM051004E	10	х	1/2
PM051203E	12	X	3/8
PM051204E	12	x	1/2



TWO-WAY DIVIDER



PART NO.	TUBE OD		
RM2306E	6		
RM2308E	8		
RM2312E	12		

TUBE TO HOSE STEM



PART NO.	STEM OD		HOSE ID
PM250604E	6	-	4
PM250806E	8	-	6
PM251008E	10	-	8

FEMALE ADAPTOR



PART NO.	TUBE OD		THREAD
*PM450411E	4	х	1/8 BSP
PM450611E	6	X	1/8 BSP
*PM450612E	6	Х	1/4 BSP
*PM450812E	8	Х	1/4 BSP
*PM450813E	8	X	3/8 BSP
*PM451015FE	10	Х	5/8 BSP
*PM451215FE	12	X	5/8 BSP

^{*}With thread seal. Other size no seal.

OFFSET CONNECTOR



PART NO.	TUBE OD	TUBE OD
NC657	12	- 8

TWO-WAY DIVIDER



PART NO.	TUBE OD
PM2304E	4
PM2308E	8
PM2310E	10





see pages 13 - 19

John Guest®

Banjo Flow Control

Banjo Flow Controls are designed for installation directly into cylinder ports to give precise control. They regulate the speed of pneumatic cylinders and other actuators.

John Guest Controls provide a neat compact assembly which can be orientated to a suitable position for the circuit arrangement prior to tightening.

The design offers especially precise adjustment through the control needle which is captive within its housing.

Suitable for both soft metal and plastic tubing.

Maximum Torque Values are shown on page 64.

Technical Specifications

Temperature Range 5°C - 70°C **Working Pressure Range** 0.5 Bar to 10 Bar

ISO 1219-1 : 1991

Materials used

Acetal Copolymer, Brass, Stainless Steel and Nitrile.

Filtration

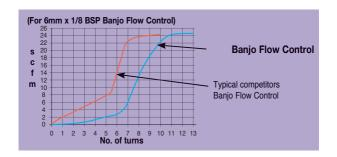
Air supply should be filtered to 50 micron.

Typical Response Curve

Response curve for Banjo Flow Control with Screwdriver slot. Pattern No. BFC360611E

1 scfm = 28.3 litres/min. or 28317 cc/min.

@ 1 atmosphere discharge



Speedfit® Air Products

BANJO FLOW CONTROL / MANUAL ADJUSTMENT



PART NO.	TUBE OD		THREAD
CFM3604M5E	4	Х	M5
CFM360411E	4	X	1/8 BSP
CFM360611E	6	Х	1/8 BSP
CFM360612E	6	X	1/4 BSP
CFM360812E	8	Х	1/4 BSP

BANJO FLOW CONTROL / SCREWDRIVER SLOT



PART NO.	TUBE OD		THREAD
BFC3604M5E	4	х	M5
BFC360411E	4	X	1/8 BSP
BFC360611E	6	X	1/8 BSP
BFC360612E	6	X	1/4 BSP
BFC360812E	8	X	1/4 BSP
BFC361013E	10	X	3/8 BSP
BFC361214E	12	X	1/2 BSP

MINIATURE BANJO FLOW CONTROL / SCREWDRIVER SLOT



PART NO.	TUBE OD		THREAD
LM1503M3E	3	х	M3

JG John Guest



A new range of 4mm fittings especially designed for miniature pneumatics applications.

LM fittings are suitable for use with plastic (Polythylene, Nylon and Polyurethane) and soft metal (copper and mild steel) tubes with an outside diameter of 4mm +0.05/ - 0.07. The tube to have a smooth outer surface and be free from burrs.

Tube inserts should be used for soft or thin wall tubing or when using Polyurethane tube above 10 Bar to a maximum of 16 Bar.

M3 and M5 threaded ends are designed to be hand tightened. They should not be tightened above the maximum torque figures shown on page 64.

STRAIGHT ADAPTOR / METRIC THREAD



PART NO.	TUBE OD		THREAD
LM0103M3	3	X	М3
LM0104M3	4	х	М3
LM0104M5	4	x	M5

STRAIGHT ADAPTOR / SUPERTHREAD



PART NO.	OD		THREAD
LM010411	4	х	1/8

With integral seal.

Thread can be used with BSP, BSPT, NPT, PF and PT.

EQUAL STRAIGHT CONNECTOR



Speedfit® Air Products

EQUAL ELBOW



PART NO.	TUBE OD	
LM0303E	3	
LM0304E	4	

SWIVEL ELBOW / METRIC THREAD



PART NO.	TUBE OD		METRIC THREAD	
LM0903M3	3	х	М3	
LM0904M3	4	X	М3	
LM0904M5	4	X	M5	

EQUAL TEE



PART NO.	TUBE
LM0203E LM0204E	3 4

TUBE INSERT



PART NO.	TUBE
I MTCO4	1

John Guest®

Pneumatics

Imperial Size Fittings

Produced in a grey acetal copolymer in sizes 5/32" to 1/2". They provide a fast, secure way of connecting tube using the well established Speedfit Concept.



STRAIGHT ADAPTOR / BSPT THREAD



DOFT THREAL	,			
PART NO.	TUBE OD		THREAD BSPT	
PM010401S	5/32	х	1/8	
PM010402S	5/32	х	1/4	
PI010601S	3/16	х	1/8	
PI010602S	3/16	х	1/4	
PI010801S	1/4	х	1/8	
PI010802S	1/4	Х	1/4	
PM010801S	5/16	Х	1/8	
PM010802S	5/16	Х	1/4	
PM010803S	5/16	х	3/8	
PI011202S	3/8	х	1/4	
PI011203S	3/8	Х	3/8	
PI011603S	1/2	Х	3/8	
PI011604S	1/2	Х	1/2	

STRAIGHT ADAPTOR / BSP THREAD



For use with spot face ports.

PART NO.	TUBE OD		THREAD BSP
PI010812S	1/4	Х	1/4
PI011212S	3/8	Х	1/4
PI011213S	3/8	X	3/8
PI011613S	1/2	x	3/8

STRAIGHT ADAPTOR / BSP THREAD



With special large seal for use with chamfered face ports.

PART NO.	TUBE OD		THREAD BSP
NCPI011211S	3/8	х	1/8
NCPI011212S	3/8	Х	1/4





Speedfit® Air Products

STRAIGHT ADAPTOR / NPTF THREAD



PART NO.	TUBE OD		THREAD NPTF
PM010421S	5/32	х	1/8
PM010422S	5/32	Х	1/4
PI010621S	3/16	Х	1/8
PI010821S	1/4	X	1/8
PI010822S	1/4	Х	1/4
PI010823S	1/4	X	3/8
PM010821S	5/16	Х	1/8
PM010822S	5/16	X	1/4
PM010823S	5/16	х	3/8
PI011221S	3/8	X	1/8
PI011222S	3/8	х	1/4
PI011223S	3/8	Х	3/8
PI011224S	3/8	х	1/2
PI011623S	1/2	Х	3/8
PI011624S	1/2	х	1/2
PI012026S	5/8	Х	3/4

EQUAL STRAIGHT CONNECTOR



PART NO.	TUBE OD
PM0404S	5/32
PI0406S	3/16
PI0408S	1/4
PM0408S	5/16
PI0412S	3/8
PI0416S	1/2

REDUCING STRAIGHT CONNECTOR



PART NO.	TUBE OD		TUBE OD
PI200806S	1/4	-	3/16
PM200804S	5/16	-	5/32
PI201006S	5/16	-	3/16
PI201008S	5/16	-	1/4
PI201206S	3/8	-	3/16
PI201208S	3/8	-	1/4
PI201210S	3/8	-	5/16
PI2016085	1/2	-	1/4
PI201610S	1/2	-	5/16
PI201612S	1/2	-	3/8

EQUAL ELBOW



PART NO.	TUBE OD
PM0304S	5/32
PI0306S	3/16
PI0308S	1/4
PM0308S	5/16
PI0312S	3/8
PI0316S	1/2

REDUCING ELBOW



PART NO.	TUBE OD		TUBE OD
PM210804S	5/16	-	5/32
PI211006S	5/16	-	3/16
PI211008S	5/16	-	1/4
PI211206S	3/8	-	3/16
PI211208S	3/8	-	1/4
PI211210S	3/8	-	5/16
PI211610S	1/2	-	5/16
PI211612S	1/2	-	3/8

STEM ELBOW



PART NO.	STEM OD		TUBE OD
PM220404S	5/32	-	5/32
PI220606S	3/16	-	3/16
PI220808S	1/4	-	1/4
PM220808S	5/16	-	5/16
PI221206S	3/8	-	3/16
PI221208S	3/8	-	1/4
PI221210S	3/8	-	5/16
PI221212S	3/8	-	3/8
PI221616S	1/2	-	1/2



RIGID ELBOW / NPTF THREAD



PART NO.	TUBE OD		THREAD NPTF
PI480821S	1/4	х	1/8
PI480822S	1/4	х	1/4
PI480823S	1/4	х	3/8
PI481022S	5/16	Х	1/4
PI481023S	5/16	X	3/8
PI481222S	3/8	Х	1/4
PI481223S	3/8	Х	3/8
PI482024S	5/8	х	1/2

SWIVEL ELBOW / BSPT THREAD



PART NO.	TUBE OD		THREAD BSPT
PI090601S	3/16	х	1/8
PI090801S	1/4	X	1/8
PI090802S	1/4	Х	1/4
PM090801S	5/16	х	1/8
PM090802S	5/16	X	1/4
PM090803S	5/16	Х	3/8
PI091202S	3/8	х	1/4
PI091203S	3/8	X	3/8
PI091603S	1/2	Х	3/8
PI091604S	1/2	х	1/2

SWIVEL ELBOW / NPTF THREAD



PART NO.	TUBE OD		THREAD NPTF
PM090421S	5/32	х	1/8
PM090422S	5/32	х	1/4
PI090621S	3/16	Х	1/8
PI090821S	1/4	х	1/8
PI090822S	1/4	х	1/4
PM090821S	5/16	Х	1/8
PM090822S	5/16	х	1/4
PM090823S	5/16	х	3/8
PI091222S	3/8	Х	1/4
PI091223S	3/8	х	3/8
PI091623S	1/2	х	3/8
PI091624S	1/2	х	1/2
	PM090421S PM090422S PI090621S PI090821S PI090822S PM090822S PM090822S PM090823S PI091222S PI091223S PI091623S	PM090421S 5/32 PM090422S 5/32 PI090621S 3/16 PI090821S 1/4 PI090822S 1/4 PM090821S 5/16 PM090822S 5/16 PM090823S 5/16 PI091222S 3/8 PI091223S 3/8 PI091623S 1/2	PM090421S 5/32 x PM090422S 5/32 x PI090621S 3/16 x PI090821S 1/4 x PI090822S 1/4 x PM090821S 5/16 x PM090822S 5/16 x PM090823S 5/16 x PI091222S 3/8 x PI091223S 3/8 x PI091623S 1/2 x

Swivel Elbows/Tees can be made up by using an Equal Elbow (page 47), Equal Tee (page 49) and the appropriate Stem Adaptor (page 53).

EQUAL TEE



PART NO.	TUBE OD
PM0204S	5/32
PI0206S	3/16
PI0208S	1/4
PM0208S	5/16
PI0212S	3/8
PI0216S	1/2

REDUCING TEE



PART NO.	TUBE OD ENDS		TUBE OD BRANCH
PI301208S	3/8	-	1/4
PI301612S	1/2		3/8

SWIVEL BRANCH TEE / BSPT THREAD



PART NO.	TUBE OD		THREAD BSPT
PI100601S	3/16	х	1/8
PI100801S	1/4	Х	1/8
PI100802S	1/4	Х	1/4
PM100801S	5/16	Х	1/8
PM100802S	5/16	Х	1/4
PM100803S	5/16	X	3/8
PI101202S	3/8	X	1/4
PI101203S	3/8	X	3/8
PI101603S	1/2	X	3/8
PI101604S	1/2	X	1/2

SWIVEL BRANCH TEE / NPTF THREAD



PART NO.	TUBE OD		THREAD NPTF
PM100421S	5/32	х	1/8
PM100422S	5/32	X	1/4
PI100621S	3/16	X	1/8
PI100821S	1/4	Х	1/8
PI100822S	1/4	X	1/4
PM100821S	5/16	X	1/8
PM100822S	5/16	Х	1/4
PM100823S	5/16	Х	3/8
PI101222S	3/8	Х	1/4
PI101223S	3/8	Х	3/8
PI101623S	1/2	Х	3/8
PI101624S	1/2	Х	1/2

SWIVEL MALE RUN TEE / BSPT THREAD



PART NO.	TUBE OD		THREAD BSPT
PI110601S	3/16	Х	1/8
PI110801S	1/4	X	1/8
PI110802S	1/4	X	1/4
PM110801S	5/16	X	1/8
PM110802S	5/16	Х	1/4
PM110803S	5/16	X	3/8
PI111202S	3/8	X	1/4
PI111203S	3/8	X	3/8
PI111603S	1/2	X	3/8
PI111604S	1/2	X	1/2

SWIVEL MALE RUN TEE / NPTF THREAD



PART NO.	TUBE OD		THREAD NPTF
PM110421S	5/32	Х	1/8
PM110422S	5/32	х	1/4
PI110621S	3/16	Х	1/8
PI110821S	1/4	X	1/8
PI110822S	1/4	X	1/4
PM110821S	5/16	X	1/8
PM110822S	5/16	X	1/4
PM110823S	5/16	X	3/8
PI111222S	3/8	X	1/4
PI111223S	3/8	X	3/8
PI111623S	1/2	X	3/8
PI111624S	1/2	X	1/2

Swivel Elbows/Tees can be made up by using an Equal Elbow (page 47), Equal Tee (page 49) and the appropriate Stem Adaptor (page 53).

FEMALE ADAPTOR / BSP THREAD - FLAT END





PART NO.	TUBE OD		THREAD BSP
PI451014FS	5/16	х	1/2
PI451015FS	5/16	Х	5/8
PI451213S	3/8	X	3/8
PI451214FS	3/8	Х	1/2
PI451215FS	3/8	X	5/8
PI451613S	1/2	х	3/8
PI451615FS	1/2	х	5/8

FEMALE ADAPTOR / NPTF THREAD





TUBE OD		THREAD NPTF
1/4	X	1/4
	OD	OD 1/4 x

THREE WAY DIVIDER



PART NO.	TUBE OD INLET		TUBE OD OUTLET
PI491612S	1/2	-	3/8
PI491616S	1/2	-	1/2

TWO-WAY DIVIDER



PART NO.	TUBE OD	
PI2308S	1/4	
PM2308S	5/16	
PI2312S	3/8	
PI2316S	1/2	

[M]

UNEQUAL TWO-WAY DIVIDER



PART NO.	TUBE OD INLET	TUBE OD OUTLET
PI241210S	3/8	- 5/16

BULKHEAD CONNECTOR



TUBE OD	
5/32	_
3/16	
1/4	
5/16	
3/8	
1/2	
	5/32 3/16 1/4 5/16 3/8

REDUCING BULKHEAD CONNECTOR



PART NO.	TUBE OD	TUBE OD
PI121208S	3/8 -	- 1/4



STEM ADAPTOR / BSPT THREAD



PART NO.	STEM OD		THREAD BSPT
PI050601S	3/16	Х	1/8
PI050801S	1/4	X	1/8
PI050802S	1/4	Х	1/4
PM050801S	5/16	X	1/8
PM050802S	5/16	X	1/4
PM050803S	5/16	Х	3/8
PI051202S	3/8	X	1/4
PI051203S	3/8	X	3/8
PI051603S	1/2	Х	3/8
PI051604S	1/2	X	1/2

STEM ADAPTOR / BSP THREAD



PART NO.	STEM OD		THREAD BSP
PM050812S	5/16	х	1/4
PI051212S	3/8	Х	1/4
PI051213S	3/8	Х	3/8

STEM ADAPTOR / NPTF THREAD



	PART NO.	STEM		THREAD NPTF
ı				
	PM050421S	5/32	х	1/8
	PM050422S	5/32	X	1/4
	PI050621S	3/16	Х	1/8
	PI050821S	1/4	Х	1/8
	PI050822S	1/4	Х	1/4
	PI050823S	1/4	Х	3/8
	PM050821S	5/16	Х	1/8
	PM050822S	5/16	Х	1/4
	PM050823S	5/16	Х	3/8
	PI051222S	3/8	Х	1/4
	PI051223S	3/8	Х	3/8
	PI051623S	1/2	Х	3/8
	PI051624S	1/2	Х	1/2

[M]

REDUCER



PART NO.	STEM OD		TUBE OD
PI060605S	3/16	-	5/32
PI061006S	5/16	-	3/16
PI061008S	5/16	-	1/4
PI061206S	3/8	-	3/16
PI061208S	3/8	-	1/4
PI061210S	3/8	-	5/16
PI061610S	1/2	-	5/16
PI061612S	1/2	-	3/8

ENLARGER



PART NO.	STEM OD		TUBE OD
PI131012S	5/16	-	3/8
PI131216S	3/8	_	1/2

OFFSET CONNECTOR



PART NO.	TUBE OD		TUBE OD
NC641	1/2	-	5/16

CROSS



PART NO.	TUBE OD	
PI4712S	3/8	_

U-BEND



PART NO.	TUBE OD	
PIUB12S PIUB16S	3/8 1/2	NEW

The photograph shows 1/2" size. Existing 1/2 inch ID lines can be accommodated by using a standard Tube to Hose Connector.

END STOP



PART NO.	TUBE OD	
PI4608S PI4612S	1/4 3/8	_

PLUG



PART NO.	STEM OD
PM0804S	5/32
PI0806S	3/16
PI0808S	1/4
PM0808S	5/16
PI0812S	3/8
PI0816S	1/2

TUBE TO HOSE STEM



PART NO.	STEM OD		HOSE ID
PI250806S	1/4	-	3/16
PI250808S	1/4	-	1/4
PI250810S	1/4	-	5/16
PI251006S	5/16	-	3/16
PI251008S	5/16	-	1/4
PM250808S	5/16	-	5/16
PI251012S	5/16	-	3/8
PI251208S	3/8	-	1/4
PI251210S	3/8	-	5/16
PI251212S	3/8	-	3/8
PI251216S	3/8	-	1/2
PI251612S	1/2	-	3/8
PI251616S	1/2	-	1/2

TUBE TO HOSE ELBOW



PART NO.	STEM OD		HOSE ID
PI290808S	1/4	-	1/4
PI290810S	1/4	-	5/16
PI291008S	5/16	-	1/4
PM290808S	5/16	-	5/16
PI291208S	3/8	-	1/4
PI291210S	3/8	-	5/16



ACCESSORIES

COLLET COVERS



The slip-on Collet Cover shown in the illustration prevents accidental removal or tampering with tubing. Tubing can be inserted with the Collet Cover already attached to the fittings or the cover can slide into position afterwards. The cover is easily removed when required and comes in a variety of colours for colour coding.

Colours available -
Suffix indicates colours

E = Black Y = Yellow B = Blue B = Red S = Grey G = Green

IMPERIAL SIZE

PART NO.	TUBE
	OD
PM1904S	5/32
PI1906S	3/16
PI1908S	1/4
PM1908S	5/16
PI1912S	3/8
PI1916S	1/2
B	

Please indicate by suffix, colour required or grey will be supplied.

METRIC SIZE

PART NO.	TUBE OD
PM1904E	4
PM1905E	5
PM1906E	6
PM1908E	8
PM1910E	10
PM1912E	12
PM1915E	15
PM1918E	18
PM1922E	22

15mm to 22mm sizes available in black as standard, white red or blue.

Please indicate by suffix, colour required or black will be supplied.

FLOW BEND CLIF



Designed to support tube and eliminate kinking.

PART NO.	TUBE OD
PM2608S	8mm/5/16
PM2610S	10mm/3/8

TUBE INSERT



PART NO.	TUBE OD	TUBE ID
TSI250S	3/8	1/4
TSI312S	7/16	5/16
TC1275C	1/2	3/9

TUBE INSERT



PART NO.	TUBE OD	TUBE ID
TSM10N	10	7
TSM1209S	12	9
TSM15N	15	11.5

TUBE INSERT

57



PART NO.	TUBE OD	
LMTS04	4	

Tube inserts should be used for soft wall tubing or when using polyurethane tube above 10 Bar to a maximum of 16 Bar.

PLUG



8mm size also available in black Part No. PM0808E.

PART NO.	STEM OD	COLOUR
PM0804R	4	RED
PM0805R	5	RED
PM0806R	6	RED
PM0808R	8	RED
PM0810R	10	RED
PM0812R	12	RED
PM0815E	15	BLACK
PM0818E	18	BLACK
PM0822E	22	BLACK
PM0828E	28	BLACK

COLLET LOCKING TOOL



PART NO.	SIZE
ICLT/2	3/16 to 1/2

TUBE CUTTER



PART NO.

PART NO.

TSNIP

BLADES only

Suitable for up to 12mm tube.

PIPE CUTTER



PART NO.

JG-TS

Suitable for up to 22mm tube.

HEAVY DUTY PIPE CUTTER



PART NO. PART NO.

HDC BLADE-HDC only

For up to and including 28mm pipe

LOCKING CLIP



Secures the collet in its position to prevent an accidental disconnection of the tube.



PART NO.	TUBE
\sim	OD
PIC1808R	1/4
PMC1808R	5/16
PIC1812R	3/8
PIC1816R	1/2
PMC1815R	15mm

LLDPE Tubing

John Guest Linear Low Density Polyethylene Tubing is suitable for a wide range of temperature and pressures, has a broad chemical compatibility and is made from non contaminating materials.

The tubing is suitable for pneumatics applications maximum pressure 10 Bar @ 20°C. At elevated temperatures, (50°C), mineral oil used in some systems will degrade LLDPE tube and therefore, LLDPE tube used in pneumatic circuits should be periodically checked and replaced if necessary.

Chemical Resistance

For use of LLDPE with chemicals or potentially aggressive liquids, please refer to our Technical Service Department.

NOTE: When using cleaning agents or other potentially aggressive liquids, please ensure compatibility with tubing and fittings. LLDPE is not recommended for mineral oils, gases and fuels or high pressure compressed air / pneumatic systems.

Exposure to Ultraviolet Light

Only black or blue tube should be installed in areas exposed to any light if biofilm growth is considered an issue. In this case other colours must be protected from exposure to light. Black tube is also UV stabilised and can be installed where exposed to direct sunlight (UV).

Tube Tolerances

1/4" to 1/2"	+0.001/-0.004
4mm	+0.05/-0.07mm
6mm to 12mm	+0.05/-0.10mm
15mm	+0.10/-0.10mm

Minimum Order Quantities

Popular items denoted in black are generally in stock and available in minimum order quantities of 2 coils. Items listed in red are non-standard and are subject to minimum order quantities unless in stock and will incur a longer lead-time.

Metric Sizes

4MM OD x 2.5MM ID - 100M COILS

PART NO.	COLOUR
PE-04025-0100M-N	Natural
PE-04025-0100M-B	Blue
PE-04025-0100M-R	Red
PE-04025-0100M-E	Black
PE-04025-0100M-W	White
PE-04025-0100M-G	Green
PE-04025-0100M-Y	Yellow
PE-04025-0100M-O	Orange

Products shown in red have a minimum order quantity of 100 coils.

6MM OD x 4MM ID - 100M COILS

PART NO.	COLOUR
PE-0604-0100M-N	Natural
PE-0604-0100M-B	Blue
PE-0604-0100M-R	Red
PE-0604-0100M-E	Black
PE-0604-0100M-W	White
PE-0604-0100M-G	Green
PE-0604-0100M-Y	Yellow
PE-0604-0100M-O	Orange

Products shown in red have a minimum order quantity of 100 coils.

8MM OD x 6MM ID - 100M COILS

PART NO.	COLOUR
PE-0806-0100M-N	Natural
PE-0806-0100M-B	Blue
PE-0806-0100M-E	Black
PE-0806-0100M-W	White
PE-0806-0100M-R	Red
PE-0806-0100M-G	Green
PE-0806-0100M-Y	Yellow
PE-0806-0100M-O	Orange
Don't standard the state of the state of	and a language and a second by

Products shown in red have a minimum order quantity of 100 coils.

10MM OD x 7MM ID - 100M COILS

PART NO.	COLOUR
PE-1007-0100M-N	Natural
PE-1007-0100M-B	Blue
PE-1007-0100M-R	Red
PE-1007-0100M-E	Black
PE-1007-0100M-W	White
PE-1007-0100M-G	Green
PE-1007-0100M-Y	Yellow
PE-1007-0100M-O	Orange

Products shown in red have a minimum order quantity of 50 coils.

12MM OD x 9MM ID - 100M COILS

TEIVILLI OB X OILIIII IB	TOOM OF THE
PART NO.	COLOUR
PE-1209-0100M-N	Natural
PE-1209-0100M-B	Blue
PE-1209-0100M-R	Red
PE-1209-0100M-E	Black
PE-1209-0100M-W	White
PE-1209-0100M-G	Green
PE-1209-0100M-Y	Yellow
PE-1209-0100M-O	Orange

Products shown in red have a minimum order quantity of 50 coils.

15MM OD x 11.5MM ID - 100M COILS

PART NO.	COLOUR
PE-15115-0100M-B	Blue
PE-15115-0100M-R	Red
PE-15115-0100M-G	Green
PE-15115-0100M-E	Black

Products shown in red have a minimum order quantity of 50 coils.

LLDPE Tubing Imperial Sizes

1/4" OD 0.17" ID - 500FT COILS

PART NO.	COLOUR
PE-08-BI-0500F-N PE-08-BI-0500F-B PE-08-BI-0500F-R PE-08-BI-0500F-E PE-08-BI-0500F-W PE-08-BI-0500F-G PE-08-BI-0500F-Y PE-08-BI-0500F-O	Natural Blue Red Black White Green Yellow Orange

Products shown in red have a minimum order quantity of 100 coils.

1/4" OD 0.17" ID - 1000FT COILS

PART NO.	COLOUR
PE-08-BI-1000F-N	Natural
PE-08-BI-1000F-B	Blue
PE-08-BI-1000F-R	Red
PE-08-BI-1000F-E	Black
PE-08-BI-1000F-W	White
PE-08-BI-1000F-Y	Yellow
PE-08-BI-1000F-O	Orange

Products shown in red have a minimum order quantity of 100 coils.

5/16" OD 0.187" ID - 500FT COILS

<u> </u>	0001 1 001=0
PART NO.	COLOUR
PE-10-CI-0500F-N PE-10-CI-0500F-B PE-10-CI-0500F-R PE-10-CI-0500F-E PE-10-CI-0500F-W PE-10-CI-0500F-G	Natural Blue Red Black White Green
PE-10-CI-0500F-Y PE-10-CI-0500F-O	Yellow Orange
. =	G. W

Products shown in red have a minimum order quantity of 100 coils.

3/8" OD 0.25" ID - 500FT COILS

PART NO.	COLOUR
PE-12-EI-0500F-N PE-12-EI-0500F-B PE-12-EI-0500F-R PE-12-EI-0500F-E PE-12-EI-0500F-W PE-12-EI-0500F-G PE-12-EI-0500F-Y PE-12-EI-0500F-O	Natural Blue Red Black White Green Yellow Orange

Products shown in red have a minimum order quantity of 50 coils.

1/2" OD 0.375" ID - 250FT COILS

PART NO.	COLOUR
PE-16-GI-0250F-N	Natural
PE-16-GI-0250F-B	Blue
PE-16-GI-0250F-R	Red
PE-16-GI-0250F-E	Black
PE-16-GI-0250F-W	White
PE-16-GI-0250F-G	Green
PE-16-GI-0250F-Y	Yellow
PE-16-GI-0250F-O	Orange

Products shown in red have a minimum order quantity of 50 coils.

TECHNICAL SPECIFICATION -

Working Temperature Range (Air)

Minimum Working Temperature = -20°C Maximum Working Temperature = +70°C Also suitable for vacuum.

Working Pressure

Super Speedfit fittings are suitable for the following pressure.

Temperature	S	Size	
	4mm- 8mm 5/32" - 5/16"	10mm - 12mm 3/8" - 1/2"	
- 20°C	16 Bar	10 Bar	
+20°C	16 Bar	10 Bar	
+65°C	10 Bar	7 Bar	

The above ratings are for air when **Super Speedfit** fittings are used with John Guest Nylon Tube. For use with other fluids or other tube or at other temperatures and pressures, please consult our Customer Services Department.

Tube Types

Plastic Tube

Polyethylene, Nylon and Polyurethane conforming to the tolerances shown below. For soft tubing or thin wall tube we recommend the use of tube inserts.

The recommended minimum ID of Nylon tubes is shown in the table below.

Braided Tube

Use of Tube to Hose Stems and Elbows is essential when using braided tube. Use of clamps to retain braided tube on barbs is recommended.

Metal Tube (soft)

Brass, copper or mild steel conforming to the tolerances below.

Metal Tube (hard)

We do not recommend Super Speedfit Fittings for hard metal tubes.

It is essential that outside diameters be free from score marks and that the tube be deburred before inserting into the fitting.

Tube Tolerances

Super Speedfit fittings are offered for Nylon tube with the following dimensions:-

Size (Inches) Tolerance (Inches)	5/32 - 3/16 +0.001 / -0.003	1/4 - 1/2 +0.001 / -0.004
Size (mm)	4mm - 5mm	6mm - 22mm
Tolerance (mm)	+0.05 / -0.07	+0.05 / -0.10

PNEUMATICS FITTINGS

Side Loads

John Guest products are not designed to be used whilst under side load as this may adversely affect their ability to function long-term. Always ensure tubes have good alignment with the fitting. They must also not be subjected to to any form of impact or other damage, such as being hit or dropped, even accidently. If fittings have damaged or suffered an impact, they should be replaced immediately. John Guest warranty does not cover loss caused by any form of damage.

Material Specifications

The fittings are made up of three components:

Bodies. Bodies are produced in an acetal copolymer engineering plastic, especially suitable for pneumatics and corrosion free applications. Selected bodies and body parts are brass.

'O' rings. Are Nitrile rubber.

Collets. Are produced in acetal copolymer with stainless steel teeth.

Chemicals

For use with chemicals or other potentially aggressive liquids, please refer to our Customer Services Department. In general, use only water or oil based paint. DO NOT ALLOW CONTACT WITH Cellulose based paint, paint thinners or strippers, solder flux or aggressive cleaners (see Cleaners and Sanitising). Keep away from ozone generators such as electric motors, mercury vapour lamps and high voltage electrical equipment. *Super Speedfit* fittings are not recommended for use with explosive gases, petroleum spirits, and other fuels or for central heating systems.

Installation and System Testing

Fittings and tube should be kept clean and undamaged before use. All tube and fittings installations must be pressure tested after installation to ensure system integrity before handing over to the final user. See also "Easy to make a connection" on page 09.

Maximum Torque Value in Nm

	М3	M5	1/8	1/4	3/8	1/2	
Plastic Threads	-	-	1.5	1.5	3.0	3.0	
Metal Threads							
LM Range	0.5	1.5	6.0				
Superthread			6.0	10.0	10.0	10.0	
Banjo Systems			6.0	10.0	10.0	10.0	
Banjo Flow Controls		1.5	4.0	10.0			
Metric threaded Fittings		0.7					

- A. It is recommended that all installations are checked prior to use to determine that a seal has been made.
- B. The maximum torque figures quoted for the use with John Guest fittings are dependent on the mating thread conforming to the relevent British or international thread standard.

Do not over tighten plastic fittings as this could cause undue stress and eventual failure. Recommended torque figures are shown above and must be adhered to. John Guest recommend OEM Customers consider replacing threaded 'ports' with the modern method of using John Guest Cartridge Systems.

John Guest®

PRODUCT SELECTION AND INSTALLATION

John Guest fittings and related products are specifically designed and manufactured by John Guest to the Technical Specification set out in the John Guest Product Catalogues. All John Guest fittings and related products should be selected, installed, used and maintained in accordance with these Technical Specifications. It is the customer's / user's responsibility to ensure that John Guest fittings and related products are suitable for their intended applications, are properly installed and maintained and are used in accordance with the Technical Specifications. It is also the customer's / user's responsibility to provide it's own customers with any relevant technical information about John Guest products it supplies them. If you have any questions about our technical specifications, please contact us.

Maintenance and Replacement Intervals

John Guest products generally require little maintenance but as a minimum we recommend routine visual inspection. Frequency of visual inspection will depend on severity of application and risk of faliure. If after visual inspection John Guest products appear to be damaged, cracked, charred, discoloured, heat distorted, corroded or leaking they should be replaced.

Product life is affected by the severity of the application, the hostility of the working environment, and contact with aggressive chemicals or liquids. It is therefore, important that specific replacement intervals be considered by specifiers/users/customers based on previous service life or when failure could result in unacceptable downtime, damage or injury risk.

The company has a policy of continuous research and development and reserves the right to amend without notice the specification and design of all products illustrated in this catalogue. John Guest reserve the right to change the colour and shape of products. Photographs are for illustration purposes only.

Speedfit Air Products

Cleaners and Sanitising Acetal Fittings

Our advice to customers is to use cleaners and sanitising agents that are above pH4 and low in hypochlorite level. Acetal fittings and parts that are cleaned and/or sanitised should be rinsed immediately with copious amounts of clean tap water to remove all traces of the cleaners. Details of which products are made from acetal are shown in our catalogues but generally John Guest products incorporating acetal are designated by the part number prefix PI, PM, CI, CM and RM. Polypropylene fittings offer greater resistance to aggressive chemicals than acetal fittings. Polypropylene does not have the same mechanical properties as acetal and John Guest polypropylene fittings are generally designated by the part number prefix PP. Our material suppliers recommend ECOLAB Oasis 133 as a suitable external cleaner for acetal products manfactured by John Guest.

Warranty

While we give a warranty against defects in manufacture or materials, it is the responsibility of the specifier to ensure that fittings and related products are suitable for their application. The installation must be carried out correctly in accordance with our recommendations, complying with recognised codes of practice and relevant national standards, and be properly maintained. Please refer to our terms and conditions of sale.

John Guest Limited

The company has a policy of continuous research and development and reserves the right to amend without notice the specification and design of all products illustrated in this catalogue. For further details of terms and conditions, please contact our Customer Services Department. Subject to Terms and Conditions of Sale available on request.

JG*, John Guest* and Speedfit* are registered trademarks of John Guest International Limited ©



